

It's Your Office... We make it last a lifetime.



level™ certification, based on the ANSI/BIFMA e3-2010 furniture sustainability standard, sets furniture manufacturers on a path toward greater sustainability over time. Based on environmental and social criteria set forth in the standard, a product's entire supply chain is assessed.

Certification assessment includes an evaluation of specific corporate policies and guidelines and an assessment of associated company manufacturing facilities. Products must meet quantifiable milestones of environmental and social performance at every step of development.

The quantitative assessment addresses four categories: material use, energy and atmosphere impacts, human and ecosystem health and social responsibility.

Manufacturers earn points in each of the four categories. The level $^{\mathtt{w}}$ brand and its numeric rating of 1, 2 or 3 indicate what threshold of certification a product has achieved. level $^{\mathtt{TM}}$ 3 is the highest rating.



The GREENGUARD mark means that a product has been tested using stringent environmental chamber methods and found to meet GREENGUARD's Indoor Air Quality Standards. GREENGUARD Certified Products are low emitting and contribute minimal levels of pollutants to indoor environment.

What customers will look for in Certified Products:

VOC Emissions vs. VOC content

Has the product been tested in the last 12 months?

Has the product been proven to emit acceptable levels of VOC's and formaldehyde?

Is the product readily available?

Is the product competitively priced?

Has the product received independent third-party certification?

Buildings are LEED certified

Products are GREENGUARD certified



Global (Hospitality) has recently become the only furniture manufacture to-date to be certified under the hospitality's Green Key program. Global products can now contribute to a hotels operating and sustainable ratings helping them garner higher eco-ratings.

The Green Key Eco-Rating Program is a graduated rating system designed to recognize hotels, motels and resorts that are committed to improving their environmental and fiscal performance.

Based on the results of a comprehensive environmental self-assessment, hoteliers are awarded a 1-5 Green Key rating and provided with guidance on how to "unlock" opportunities to reduce environmental impacts and operating costs through reduced utility consumption, employee training, and supply chain management.



ISO 14001:2004 CGSB EMS 08035

ISO (International Organization for Standardization) is the world's largest developer and publisher of International Standards.

ISO 14001 is an international environmental management system which assures our customers that they are buying products from a company that cares about the environment, enhances the company's image and saves money.



Think Global

Think of this as your "showroom in a book". Inside, you will find hundreds of products at all price points – seating, desks, files, tables, panels and computer accessories – ready for quick delivery.

Our modern warehouse and shipping facilities provide the most popular products in our latest textiles and finishes.

Whether you order a chair, a bank of files or a complete office, our dealer network can provide you with whatever you need, when you need it. Together, we offer you a full range of Global products and services.



Desks & Workstations	
Filing & Storage	20
Tables	30
Seating	40
Textiles & Finishes	98
3 Day Direct	108
We Got You Covered	110
Think Global Think Green	111
Ergonomics	fold-out
Index	inside back cover

All dimensions are in inches. Prices shown are current manufacturer's suggested list prices at the time of printing. All applicable taxes are extra. Descriptions, specifications and prices are subject to change without notice. Errors and omissions are subject to correction. Color samples depicted in this guide are as close to actual as modern printing processes will allow. For terms and conditions, and warranty information, refer to the current Global List Price Book or contact your local authorized Global Dealer.

INstock

While we offer all the products shown in a wide variety of styles and colors, many items in this catalog can be delivered to you in as little as a few days. Each of these products is indicated with the icon shown above, with a listing of the models and colors in which it is stocked.



Seating shown with this icon can be custom ordered in hundreds of textiles. Best of all, your finished product will ship from our factories in as little as 3 days! See page 108-109 for more details.



All Global products are protected by a comprehensive Lifetime Warranty. See page 110 for further details.

Product certifications* and industry organizations

















Desks and Workstations



Princeton shown in Winter Cherry (WCR) and White (WHT) with Graphic (page 64) seating in Momentum Hue, Dandelion (HU14).

Princeton

Leave the work cubicle behind. Princeton is for a new generation that believes the office doesn't have to be 'the office'. It's more than just a new look, Princeton has a personality just like you.





One Person layout shown in Winter Cherry (WCR) and White (WHT) with Graphic seating (page 64) in Momentum Knack, Dark Roast.

One Person layout as shown

- 1 [PN1160DS]
- 1 [PN3672DK] 1 [PN2772CPL] 1 [PN57CWB] 1 [PN1848BFC]

Top of page layout as shown

- 1 [PN3096COR] 1 [PN2772CPL]
- 1 [PN1552WDL]

\$3234

\$6008 **INstock Sample Layouts:**



1 [PN3672DK] 1 [PN22MBF]



1 [PN3672DK] 1 [PN2972CRD]



1 [PN3672DK]

1 [PN2772CPL]

Features:













A. Umbrella/Coat hook. B. Built-in Bookshelf. C. Concealed storage bench with cushioned top for added comfort. D. Slim style wardrobe for coats and accessory organization. E. Built-in lateral files blend in with the sleek overall design. F. Pull-out equipment shelf for fax machines and printers keeps things organized and clutter-free.



Layout P4SL (shown top of page) 1 [PN3096COR] 1 [PN1552WDL] 1 [PN2772CPL]



1 [PN3096COR] 1 [PN2972CRD]

1 [PN2772CPL]

\$1368

\$4572

2 [PN22MBF]

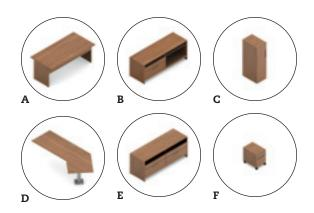
\$2294

\$3234



INstock Components:

	Model	Description	Dimensions	Price
Α	PN3672DK	Freestanding Desk	36W x 72D x 29H	\$692
В	PN2772CPL	27"h Credenza with Pull-Out Equipment Tray - Left	72W x 24D x 27H	\$1602
С	PN1552WDL	52"h Wardrobe - Left	16W x 24D x 52H	\$716
D	PN3096COR	"J" Conference Top, Overlapping Right	96W x 46.5D x 29H	\$916
Е	PN2972CRD	Double Credenza	72W x 24D x 29H	\$1812
F	PN22MBF	22"h Mobile Pedestal with Box and File	16W x 22D x 22H	\$676



INstock Finish - Princeton



Top of page layout as shown

- 10p of page lay 4 [PN3684DK] 2 [PN3672RFR] 2 [PN2984FCR] 2 [PN2372PCR] 4 [PN1160DS] 4 [PN1568TBH] 2 [PN24MBFC]

 - 2 [PN3672RFL] 2 [PN2984FCL] 2 [PN2972PCL] 4 [PN3572CH] 4 [OPTION EQS] 2 [PN1848BFC]

Adaptabilities

Whether a workplace calls for individual use, teaming or hotelling, Adaptabilities offers an extensive range of matching modular components, in a choice of hundreds of finish combinations - from rich mahogany to contemporary solids.



INstock Sample Layouts:



1 [A3672DP]



1 [A3672SPR]



Layout A3SL

1 [A2072CSL] 1 [A3672FI]

1 [A2448FB]



Layout A4SL

1 [A3672DP] 1 [A72HOCB]

1 [A2072CK]



1 [A3672SPR] 1 [A2072CSL]

1 [A2448FB] 1 [A72HOCB]

\$2529

1 [A2072CK]

\$1903

1 [A2448FL]

\$2236

\$3206

\$3394

\$3414



Layout A6SL

1 [A2072CSL] 1 [A3672FI]

1 [A2448FB] 1 [A72HOCB]

\$3101



Layout A7SL

1 [A3672SPR] 1 [A2072CSL]

1 [A2448FB]

\$2549



Lavout A8SL

1 [A3672DP] 2 [A2036LF]



Layout A9SL

1 [A4896RT] 2 [A2036LF]

2 [A1616V]



Layout A10SL

1 [A4896RT] 2 [A2036LF] 1 [A72HOCB] 2 [A1616V] 2 [ABC72]


Top of page layout as shown 2 [A1616V] 2 [A2448FB] 5 [A2036LF] 1 [A3672SPL] 1 [A72HOCB] 2 [ABC72]

1 [A2072CSL] 1 [A3672SPR]

1 [A2072CSR] 1 [A4896RT] 1 [ADOOR72] 1 [ATB7016]

\$14361

\$3185

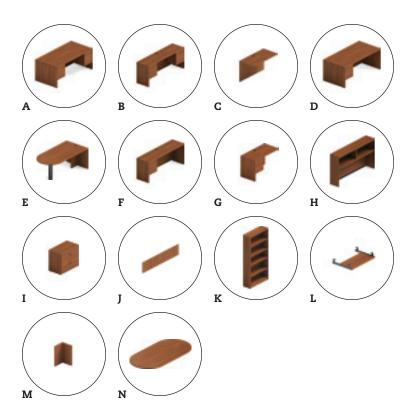


INstock Components:

	Model	Description	Dimensions	Price
Α	A3672DP	Double Pedestal Desk	72W x 36D x 29H	\$1318
В	A2072CK	Kneespace Credenza	72W x 20D x 29H	\$1211
С	A2448FB	Flush Bridge	24W x 48D x 29H	\$437
D	A3672SPL/R	Single Pedestal Desk	72W x 36D x 29H	\$1100
Е	A3672FI	"D" Island	72W x 36D x 29H	\$787
F	A2072CSL/R	Single Pedestal Credenza	72W x 20D x 29H	\$1012
G	A2448FL/R	Flush Return	48W x 24D x 29H	\$803
Н	A72HOCB	Open Hutch	72W x 15D x 36H	\$865
I	A2036LF	2 Drawer Lateral File	36W x 20D x 29H	\$944
J	ADOOR72	Hutch Door Kit	17.75W x 15H	\$317
K	ABC72	Bookcase	36W x 12D x 72H	\$865
L	APOKL22	Pullout Keyboard	22W x 17D x 3.5H	\$221
M	A1616V	"V" Table Base (requires 2 per table)	16W x 16D x 28H	\$255
N	A4896RT	Racetrack Table Top	96W x 48D x 1.5H	\$787

INstock Finish - Adaptabilities





Adaptabilities

When planning your office with the versatile Adaptabilities, coordination of design and function is evident. Adaptabilities meets your needs – from reception areas to executive offices.





Reception layout shown in Tiger Maple (TMP) tops and White (WHT) chassis with Supra seating (page 58) in Arc-Com Yo-Yo, Sapphire #9 (AC-69148).

Recention layout as shown

neception rayo	ut as snown
3 [A2036S3]	1 [A2048FL]
1 [A36205C]	1 [A2048FR]
7 [DPOST12]	2 [DGP1248
2 [DGP1236]	1 [DATT4W
2 [DATT30]	2 [DATT48]

10	p or page ra	yout a	as silowii
1 [.	A2066NNL]	1	[A2436LK]
1 [A2465ESHL]	1	[A24PTFF]
1 [A3672FPR]	1	A72HOCE
1 [.	ADOOR72]	1	AFPBBF22
1 [.	APOKL22]	1	[ATB7016]

Features:



A. Tops are 1" thick with 3mm plastic edge banding and a top-over-side edge panel design and have Narrow Support Legs with wire support pass through. **B.** Work Surface grommet / wire pass through. **C.** Hutch back panel has grommet / wire pass through at top. **D.** Hutch - Soft wire way for cable management at bottom. **E.** Optional steel drawer interior for heavy duty storage. **F.** Locks are standard on all files, drawers and pedestals. **G.** Black handles are standard. Silver handles are available at no charge (specify as SIL when ordering).

Divide

Divide is easy to specify with so many size and panel finish options. Depending on office needs, individual work areas can be created to be semiprivate using glazed panels or visually private using laminate and fabric panels.





Four person layout shown in Tiger Maple (TMP) tops and Constellation Java (CSJ) chassis with Shadow seating (page 50) in Cumulus, Steamboat (CU83). Divide panels shown in Cumulus, Steamboat (CU83) with Tungsten (TUN) finish.

4 [A2442RK] 4 [A2442LK] 4 [A36205C] 4 [AFPFF22] 4 [DLP1236] 8 [DTB1224] 4 [AFPBBF22] 4 [DGP1236] 20 [DPOST12]


\$19184

Top of page layout as shown

4 [A2036LF] 2 [A2072FNR] [A2436RN] [A36HOCB] [A3672FI] [ADOOR36] [AFPBBF19] [AHS36] [APOKL22] 2 [ATB3416] [MONTARMDE] 2 [DFS24] [DGP1236] 2 [DGP1272] [DGP1236] [DPOST24] 2 [DTB1236] 2 DPOST12

\$16544 Price does not include lamps.

Features:









A. Vertical stacking of varying heights provide semi-private to private work areas. B. Available as fabric, glazed or laminate partitioning panels in an array of heights and widths. C & D. Built-in accessory rail is designed to accommodate off-desk accessories for worksurface organization.



Genoa

Genoa's extended corner island offers users an ergonomically correct Executive suite with ample area for computers of various sizes and shapes, in addition to everyday work materials, while providing an oversized worksurface for conferencing.





One person layout as shown 1 [G3672DP] 1 [G2066CK]

\$1894

Top of page layout as shown

4 [G3060SPR] 2 [G2036LF] 4 [G2040FL]

\$6630

INstock Sample Layouts:



1 [G3060DP]



1 [G3672DP] 1 [G2066CK]



1 [G3672DP]

2 [G2036LF]

Features:





A. Genoa features top-over-panel construction and detailing on all components. **B.** File drawers have full extension progressive steel bearing slides for extra durability and support.



1 [G3060SPR]



1 [G3060SPR] 2 [G2036LF]

1 [G2040FL]

\$1693

1 [G2066CK]

\$1894

\$2623

\$1245

1 [G2040FL]



INstock Components:

	Model	Description	Dimensions	Price
Α	G3672DP	Double Pedestal Desk	36W x 72D x 29H	\$973
В	G3060DP	Double Pedestal Desk	30W x 60D x 29H	\$772
С	G3060SPL/R	Single Pedestal Desk	30W x 60D x 29H	\$682
D	G2445SPR	Single Pedestal Desk	24W x 44D x 29H	\$533
Е	G2066CK	Knee Space Credenza	20W x 66D x 29H	\$921
F	G2040FL/R	Flush Height Return	20W x 40D x 29H	\$563
G	G2036LF	2-Drawer Lateral File	20W x 36D x 29H	\$825
Н	GHBC72	Bookcase	36W x 12D x 72H	\$866

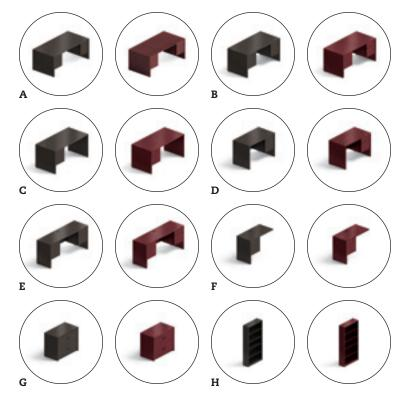
Top of page layout as shown

•		-	
1 [G203	6FR]		2 [G2036SC]
1 [G204	E2FB]		1 [G3072FI]
1 [G362	205C]		1 [G72HOCB
1 [GDO	OR72]		2 [GHBC48]
1 [GPO	KL22]		1 [AHS72]
1 [TB70	18]		

INstock Finishes - Genoa







Zira

Zira works to make your work day more efficient. Endless work space components, hundreds of laminate finish combinations – and a host of contemporary options that allow Zira to fit the way you work.





Two person layout shown in Tiger Maple (TMP) tops and Tiger Fruitwood (TFW) chassis with Alero seating (page 67) in Match, Green (MT27) and Caprice seating (page 88) in Match, Green (MT27).

Two person above layout as shown (shown with 1" thick tops)

- 1 [Z4272EDFR+Z1] 1 [Z4272EDFL+Z1]
- 1 [Z206016RL] 2 [Z20M12PH] 1 [Z24M6BFCR+Z1] 1 [Z206016RR] 2 [Z30M4EN] 1 [Z24M6BFCL+Z1] 2 [DPOST12]
- 1 [DGP1272] 1 [DCTT72]
 - \$12955

- **Top of page layout as shown** (shown with 1 1/2" thick tops)
- 1 [Z4284FB33+Z1] 1 [Z16M7ECR] 2 [Z36M2E+B2] 1 [Z24M7BFCR]
- 2 [Z36M2E+B2] 1 [Z72S36H+Z1]
- 2 [ZVS20]

......**\$10926** Pricing does not include lateral filing & storage shown against glass wall.



Two person layout shown in Winter Cherry (WCR) tops and Brushed Cobalt (BRC) chassis with Aspen seating (page 69) in Allante Vinyl, Celedon (A07E) and White (A48E). Shown with P1 leg.

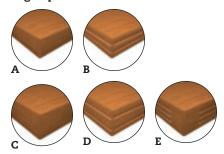
Two person above layout as shown (shown with 1 1/2" thick tops)

2 [Z3672EPTL]

- 2 [Z203616RR] 2 [Z72S23HN] 2 [Z16M2BFS] 2 [ZHS72] 4 [DPOST12] 2 [DGP1236]




Edge Options:



A. 1" with 3mm Edge (A3). B. 1" with Bicut Edge (AR). C. 1.5" with 3mm Edge (C3). D. 1.5" with Bicut Edge (CR). E. 1.5" with Fluted Edge (CF).

Door Glazing Options:




A. Frosted Glazing/Silver Frame - Z1. B. Frosted Glazing/Black Frame - Z2. C. Ribbed Glazing/Silver Frame - Z3. D. Ribbed Glazing/Black Frame - Z4

Top of page layout as shown (shown with 1 1/2" thick tops)

[Z24L6ESHL] 4 [DPOST12]

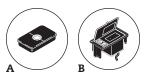
| [Z2072CS4L] | 6 [Z36L2E] | 2 [Z36S36TC+Z1] | 1 [Z16S2ESHR] | 2 [DGP1236] | 2 [DPOST18] | 1 [Z16S23DL+7K] | 2 [Z36L6EC+Z1] 1 [Z16S2ESHL] 1 [DGP1829] 1 [Z24L6ESHR] 2 [Z30S2PC] 2 [DPOST36] 1 [72072CS4R] 1 DGP3620

Handle Options:



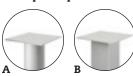
A. Flared Silver - HS. B. Flared Black - HX. C. Flared Brass - HW. D. Square Edge Silver - HV. E. Square Edge Black - HU. F. Dimpled Nickel - HZ. G. Crescent Black - HO. H. Bar Silver - HQ. I. Bar Black - HR.

Accessories:



A. Worksurface Grommet - AG. B. Power Block - MSPDM

Monopost Options:



A. Round Post - Available in Silver 4" (P3), Black 4" (P4), Silver 5" (P5) or Black 5" (P6). **B.** Square Post - Available in Silver 4" (P1) or Black 4" (P2).

Dufferin

Dufferin presents a bold new approach for the office environment – the integration of wood veneer and laminate. Worksurfaces, drawer and cabinet fronts use genuine wood veneer while the chassis and cabinets are finished in laminate or wood veneer.





Managerial layout shown in Hazelnut (VHM) veneer with Platinum (PLT) laminate chasis and Tungsten (PL65) handles with M9 seating (page 54) in Contract Leather Chestnut (D540).

Managerial layout as shown

- 1 [DDDBE8436] 1 [TPML18] 1 [ESM102A] 1 [DC10824]
- 1 [CMP66W] 2 [DWN] 1 [DTSA108H26] 1 [DBT4822CG] 1 [D108SH42] 1 [D25D22H72] 1 [DWD]


\$20647

1 [DMID8442ED]

\$22055

Top of page layout as shown 1 [DC9022NMN] 1 [D902SH54G] 2 [D30D22W24H72R] 1 [DTSA90H26]

Features:



A. Two inch knife edge. B. Color keyed grommets in Tungsten or Black. C. Coped edge on connecting worksurfaces. D. Square post leg in Tungsten or Black (round post optional). E. Aluminum frame glass doors. F. Tackboard with optional accessory rail. G. Power/data grommet in anodized Aluminum or Black. H. Rectangular two tone base (optional). I. All veneer finish (optional).





Two person layout shown in Hazelnut (VHM) veneer with Platinum (PLT) laminate chasis and Nickel Diamond (PL65) handles with Roma seating (page 62-63) in Autumn Orange (AO) with Match Orange (MT23).

Two person layout as shown

- 2 [DDDBE8436] 1 [DERR4822DCG] 1 [D27D22W24H72L] 2 [D842SH42G] 2 [CMP72W] 1 [DERL4822DCG] 1 [D27D22W24H72R] 2 [DTSA84H26]

Top of page layout as shown

- 1 [D15D20W36H48L] 1 [D7222T] 1 [DDDBE7230]
- 1 [D7D20W24H48] 1 [D2D20W12H48L] 1 [DBT4224TCG/S] 1 [CMP54]

StreamLINE

StreamLINE series incorporates a rich laminate top with a sturdy steel chasis. This combination is great for heavy duty environments such as offices, schools, warehouses and factories.





One person layout shown in Bone (F29) metal with Tiger Fruitwood (TFW) laminate tops with Truform seating (page 78-79) in Imprint, Sand (IM72).

One person layout as shown

1 [SD3066BG] 1 [SH1566] 1 [SR2442RF]

\$2910

Top of page layout as shown

2 [9330P-2F1H] 1 [9PT5-3FL] 1 [9PT5-3FR] 2 [GWPSS18BBF] 2 [MONTARMDE] 1 [SD2472FNR]

2 [SH1542] 1 [SR2442LF] 2 [T1830] 1 [SD2472NFL] [SHMTB42] 1 SR2442RF

\$13548

Features:









A. Standard locks have removable cores for keying alike. **B.** Pencil tray is standard on box-box-file pedestals, File bars for side-to-side filing are standard on all file drawers. **C.** Full extension ball-bearing suspension on File drawers and 34 extension ball-bearing suspensions on file drawer provide smooth and durable drawer movement. **D.** Tops are 1 1/8" thick with matching 3mm edge.



One person layout shown in Light Grey (LGR) metal with Tiger Maple (TMP) laminate tops with Global Accord seating (page 42) in Softhide Vinyl, Light Neutral

One person layout as shown

1 [SD3672BB] 1 [SC2472BB]

Bridges

Bridges is a versatile series of work tables designed to enhance communication. Linear table assemblies maintain work and data/power service support while providing a user with the ability to define and facilitate their personal work style and





One person layout shown in Designer White (DWT) laminate with Designer White (DWT) legs with Proietto seating (page 54) in Match, Orange (MT23). Round Table in Grey (GRY) finish with Designer White (DWT) legs.

One person layout as shown

1 [BR2ST1P3072] 1 [BR2PR42] 1 [BR2ABIM30]

\$2605


Top of page layout as shown

3 [BR2ADES] 3 [BR2AHD60] 3 [BR2SL] 3 [BR2TB48] [BR2ST3P3072] [BR2WRM2448]

3 [97WP-23BF] 3 [BRPT01]

\$11368

Features:







A. Leg frame finish is a durable, environmentally friendly epoxy powder coating. **B.** A built-in accessory rail is designed to accommodate off-desk accessories for workspace organization. **C.** Tulip personal task light that can be desk mounted or freestanding. **D.** Several monitor arm options available.




Bridges enhancements coming soon!

Designed to meet the needs of today's small office environment, eO+ is aesthetically appealing, easy to specify, install and reconfigure, all at a surprisingly low cost.



eO+ Features



 $\textbf{A.} \ \ \text{Partially Glazed Panels provide privacy and additional light.} \ \ \textbf{B.} \ \ \text{Closed and open overhead storage cabinets.} \ \ \textbf{C.} \ \ \text{Variety of freestanding and work surface supporting pedestals.}$ D. Tackable fabric panels. E. Electrical and Data Bar can be panel mounted. F. Electrical and Data Receptacles can be work surface mounted. G. Dual Individual Electrical Receptacles can be work surface mounted. **H.** Work surface scoops provide wire management.

Top of page layout as shown

3 [EO90C3624] 3 [ECWSDL36P] 3 [ECOF1242] 3 [OE 11 [EEOKP36] 3 [EEOKP42] 3 [EPTPBK]	
---	--

\$17638

GPS II Panels







48.375W x 1.75D x 72H

GPS1 72"H panel with feet



A. PB2 180° Connector, equal height

Price ... B. PB2L 90° Connector, equal

height Price ..



C. PB3 "T" Connector, equal height Price

D. PB4 4-way connector

Office Accessories

Global offers a wide selection of ergonomic accessories to enhance working comfort and productivity. All keyboard trays and accessories can be added to existing furniture.



KS20

Laminate Pull-Out Keyboard Shelf - Shown in Avant Cherry (AWC) - Available in all laminate finishes 20W x 11D x 3.5H

\$187



CD20

Center Drawer with laminate front, 20" wide, recommended for use on small "L" shaped units, and on 60W x 30D and 66W x 30D desks - Shown in Avant Cherry (AWC)
Available in all laminate finishes 20W x 18D x 3H



W1518PDR

Pencil Drawer attaches to underside of any 24"D or 30"D worksurface - Black ABS plastic 15W x 18D x 2.25H



W1624PDR

Pencil Drawer attaches to underside of any 24"D or 30"D worksurface - Black

ABS plastic 24W x 16D x 2.25H

\$256



Keyboard Kondo II Height Adjustable pull-

out keyboard drawer with palm rest and Tyron surface mouse pad. 10° Negative lift - Black only 27W x 17.5D x 4.5H

\$237

Keyboard Mechanisms and Packages

KBT-27

Task Light



CPU-HC



MON1SSE

Flourescent with diffused cover, attaches under hutches and shelves - Black only

TSL24 - 24W \$279 TSL36 - 36W . TSL48 - 48W . \$297 \$314



\$192

Single Screen, Single Extension Monitor **Arm** - Black (BLK) or Silver (SIL) inquire with your sales representative for pricing and more information



OBUSTRAY 25W x 12D x 2.5H



21.3W x 10.5D x 2H



KT27M02 27.5W x 11.5D x 1H

Soft-Touch Mechanism with

HDPE Trav and 2



23W x 11.5D x 2.8H

KSM01-21

KP01TR Soft-Touch Mechanism with

OBUSTRAY

\$396

KP0101

Soft-Touch Mechanism with Sliding Mouse Tray



KP0103

Soft-Touch Mechanism with Phenolic Tray

\$484



KP02TR

Lift-N Lock Mechanism with OBLISTRAY

\$456

KT0201

KP0301

Lift-N Lock Mechanism with Sliding Mouse Tray

\$469

KP0202

KP0102

Lift-N Lock Mechanism with HDPE Tray and 2 Mouse Supports

\$525

KP0203

Lift-N Lock Mechanism with Phenolic Tray

\$544



KP03TR Lift-N Lock Sit Stand

Mechanism with OBLISTRAY

\$611

Lift-N Lock Sit Stand Mechanism with Sliding Mouse Tray

\$624

KP0302 Lift-N Lock Sit Stand

Mechanism with HDPE Tray and 2 Mouse Supports

\$680

KP0303 Lift-N Lock Sit Stand Mechanism with Phenolic Tray

\$699

INstock Finishes - KS20 & CD20



Dark Espresso DES













Filing and Storage



1200P Lateral Filing (page 25) shown in Cloud (F23).

9300 Plus Lateral Filing 9100 Plus Lateral Filing

Designed with Full Pull Handles, both the 9300P & 9100P Series give you contract styling at an economical price.

*To comply with ANSI/BIFMA stability test, the lateral file counterweight must be used on all lateral files. Not stocked with the counterweight.



INstock 9300 Plus Models



9336P-2F1H

36" Wide 2 Drawer Lateral File Shown in Desert Putty (DPT) 36W x 18D x 27.125H

9342P-2F1H 42" Wide 2 Drawer Lateral File

42W x 18D x 27.125H Price As Stocked



9336P/9342P-2F1H



9336P/9342P-2F1H shown in Light Grey (LGR)



9336P-3F1H

36" Wide 3 Drawer Lateral File Shown in Desert Putty (DPT) 36W x 18D x 40.5H

9342P-3F1H 42" Wide 3 Drawer Lateral File

42W x 18D x 40.5H Price As Stocked



9336P/9342P-3F1H



9336P/9342P-3F1H shown in Light Grey (LGR)



9336P-4F1H

36" Wide 4 Drawer Lateral File

Shown in Desert Putty (DPT) 36W x 18D x 54H

9342P-4F1H 42" Wide 4 Drawer Lateral File Not shown \$1151

Price As Stocked

9336P/9342P-4F1H shown in Black (BLK)



9336P/9342P-4F1H shown in Light Grey (LGR)



9336P-5F1H

36" Wide 5 Drawer Lateral File Shown in Desert Putty (DPT) 36W x 18D x 65.25H

9342P-5F1H 42" Wide 5 Drawer Lateral File 42W x 18D x 65.25H \$1433 Price As Stocked

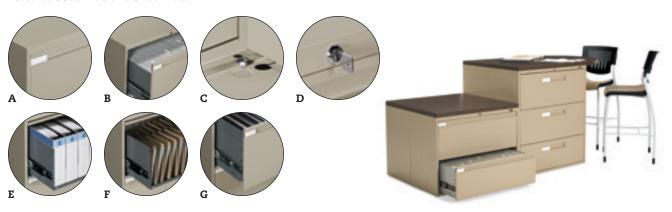


9336P/9342P-5F1H shown in Black (BLK)



9336P/9342P-5F1H shown in Light Grey (LGR)

Features 9300 Plus and 9100 Plus:



A. Looped full pull handles. B. Full extension 3-stage ball bearing drawer suspension ensures easy drawer opening. **C.** Levelling glides keep the file case true, ensuring easy open drawers. **D.** Core removable cam locks are standard. **E.** Ring binder storage in "B" type receding door storage. **F.** Full depth shelves for legal documents. **G.** Fixed front drawers accommodate EDP binders using EDP side adapters ("B" opening).

Two 9336P-2F1H, Two 9336-3F1H, Two Laminate Tops (one with Radius, special order) (Ride stool not included) Shown in Tahiti Sand (TSA) with Tiger Walnut (TWL) tops.

Price As Shown **\$2814** (without tops)

Additional Features 9100 Plus:

- Welded corner fronts for a seamless look
- Drawer / Door stiffeners for increased rigidity
- Interior welded reinforcement gussets for increased cabinet rigidity

9100 Plus Models (normal lead time applies)



9136P-2F1H

36" Wide 2 Drawer Lateral File Shown in Bone (F29) 36W x 18D x 27.125H Starting At....

9136P-2R1H 36" Wide 2 Drawer Lateral File Receding - Not shown 36W x 18D x 27.125H \$843 Starting At....



9136P-3F1H

36" Wide 3 Drawer Lateral File Shown in Bone (F29) 36W x 18D x 40.5H

9136P-3R1H 36" Wide 3 Drawer Lateral File **Receding -** Not shown 36W x 18D x 40.5H \$1130 Starting At...



9136P-4F1H

36" Wide 4 Drawer Lateral File Shown in Bone (F29) 36W x 18D x 54H Price As Stocked

9136P-4R1H 36" Wide 4 Drawer Lateral File Receding - Not shown 36W x 18D x 54H Starting At..... \$1446



9136P-5F1H

36" Wide 5 Drawer Lateral File Shown in Bone (F29) 36W x 18D x 65.25H Price As Stocked

9136P-5R1H 36" Wide 5 Drawer Lateral File Receding - Not shown 36W x 18D x 65.25H Starting At..... \$1837

▲ INstock Finishes - 9300 Plus Lateral Files







1900P Lateral Filing

*To comply with ANSI/BIFMA stability test, the lateral file counterweight must be used on all lateral files. Not stocked with the counterweight.

1900P Files are standard with height adjustable levelling glides. Cabinets are 19.25" deep with 12" high drawers. Mechanical interlock system prevents tipping by allowing only one drawer to be open at a time. Counter weight balances standard on 2, 3 and 4 high cabinets.



INstock 1900P Models



1936P-2F12

2 Drawer Lateral File Shown in Desert Putty (DPT) 36W x 19.25D x 27.14H Price As Stocked



1936P-4F12

4 Drawer Lateral File Shown in Desert Putty (DPT) 36W x 19.25D x 51.89H



1936P-5F12

5 Drawer Lateral File Shown in Desert Putty (DPT) 36W x 19.25D x 66.39H Additional 1900P Model

(normal lead time applies)



1936P-3F12

3 Drawer Lateral File Shown in Bone (F29) 36W x 19.25D x 39.52H Starting At...

\$750



1936P-2F12

1936P-2F12 shown in Light Grey (LGR)



1936P-4F12 shown in Black (BLK)



1936P-4F12 shown in Light Grey (LGR)



1936P-5F12 shown in Black (BLK)



1936P-5F12 shown in Light Grey (LGR)

INstock Finishes - 1900P Lateral Files



Desert Putty DPT



24 | Globaltotaloffice.com

1200 Lateral Filing

The 1200 Series, a true "Solution Series" allows you to customize cabinets to meet your own personal storage requirements.

 ${}^*\!\text{To}$ comply with ANSI/BIFMA stability test, the lateral file counterweight must be used on all lateral files. Not stocked with the counterweight.





1236P2FF

2 Drawer Lateral File - Two fixed fronts Shown in Desert Putty (DPT) 36W x 18D x 28.5H

Starting At.

1236P3FFF - 3 Drawer Lateral File -Three fixed fronts - not shown 36W x 18D x 40.5H Starting At.....



1236P4FFFF

4 Drawer Lateral File - Four fixed fronts Shown in Desert Putty (DPT)

36W x 18D x 54H Starting At.....

Features:



1236P5RFFFF

5 Drawer Lateral File - Top drawer receding with roll out shelf and four fixed fronts -Shown in Desert Putty (DPT) 36W x 18D x 65.875H

\$1451 Starting At..



1236P6SRFFFF


6 Drawer Lateral File - Top drawer receding with roll out shelf and four fixed fronts -

Shown in Desert Putty (DPT) 36W x 18D x 77.875H Starting At..

\$1916











A. Horizontal lines match up / Half height 6" drawers are available to store DVD's & CD's / All locks are located at the beltline height & are ADA compliant for ease of access. B. Optional posting shelves are available. C. Binder storage is available. D. Optional end-tab filing is available. E. Houses letter, legal & A4 folders.

2500 Vertical Filing

Available in 2, 4 or 5-drawer configurations. Standard with "d" pull color match label holders along with color coordinated drawer pulls and thumb latch.



INstock 2500 Models





25-200 25"D 2 Drawer Vertical File - Letter Shown in Desert Putty (DPT) 15.15W x 25D x 29H Price As Stocked

25-250

Price As Stocked ...

25-250 25"D 2 Drawer Vertical File - Legal Shown in Desert Putty (DPT) 18.15W x 25D x 29H



25-400



25-400 25"D 4 Drawer Vertical File - Letter Shown in Desert Putty (DPT) 15.15W x 25D x 52H Price As Stocked

25-450 25"D 4 Drawer Vertical File - Legal Shown in Desert Putty (DPT) 18.15W x 25D x 52H Price As Stocked.



25"D 5 Drawer Vertical File - Letter Shown in Desert Putty (DPT) 15.15W x 25D x 64.25H Price As Stocked ...



LK26

Field Installable Lock Kit Price As Stocked

Field Installable Lock Kit - Pack of 50



25-200



25-250 shown in Black (BLK)



25-250 shown in Light Grey (LGR)



shown in Black (BLK)

25-400 shown in Light Grey (LGR)





shown in Light Grey (LGR)



25-500 shown in Black (BLK)



25-500

shown in Light Grey (LGR)





Light Grey LGR

2600 Vertical Filing

High end styling at an economy price. Color-coordinated drawer pulls and a thumb latch are standard. Available in letter or legal file size with full extension ball bearing suspensions to complete the style. Field installable lock kit available for non-locking models.





26-200 26.5"D 2 Drawer Vertical File - Letter Shown in Light Grey (LGR) 15.15W x 26.5625D x 29H Starting At.....

26-250 26.5"D 2 Drawer Vertical File - Legal Shown in Light Grey (LGR) 18.15W x 26.5625D x 29H Starting At.... \$350



26-400 26.5"D 4 Drawer Vertical File - Letter Shown in Light Grey (LGR) 15.15W x 26.5625D x 52H Starting At.....

26-450 26.5"D 4 Drawer Vertical File - Legal Shown in Light Grey (LGR) 18.15W x 26.5625D x 52H Starting At...



26-500 26.5"D 5 Drawer Vertical File - Letter Shown in Light Grey (LGR) 15.15W x 26.5625D x 64.25H Starting At.....

26-550 26.5"D 5 Drawer Vertical File - Legal Shown in Light Grey (LGR) 18.15W x 26.5625D x 64.25H Starting At.....

Pedestals

Complete your office with these value packed pedestals which are offered in 19", 23" and 29" depths, as well as 21", 27 1/8" and 28" heights. Ball bearing suspension on box/file drawers ensure smooth drawer action.



G Series Pedestals



GWP-23BBF

Freestanding box/box/file pedestal Shown in Desert Putty (DPT) 15W x 23D x 27.125H Price As Stocked

GMP-23BBF

INstock

Mobile box/box/file pedestal Not shown 15W x 23D x 28H

\$458 Price As Stocked







shown in Light Grey (LGR)



GWP-23FF

Freestanding file/file pedestal Shown in Desert Putty (DPT) 15W x 23D x 27.125H Price As Stocked

INstock

Mobile file/file pedestal

Not shown 15W x 23D x 28H Price As Stocked



GWP-23FF shown in Black (BLK)



\$458

GWP-23FF shown in Light Grey (LGR)

1900 Series Pedestals



19FP23BBF

19FP23BBF box/box/file Pedestal Shown in Desert Putty (DPT) 15W x 22.625D x 27.625H Price As Stocked ...



19FP23FF

19FP23FF file/file Pedestal Shown in Desert Putty (DPT) 15W x 22.625D x 27.625H Price As Stocked .





19WP23BBF shown in Light Grey (LGR)



19WP23FF shown in Black (BLK)



19WP23FF shown in Light Grey (LGR)

File Buddy

File Buddy mobile swivel stool is the comfortable solution for filing and other tasks that take you around the office. Available in two heights and vinyl, fabric or leather upholstery.



Pneumatic swivel stool with 5" pneumatic lift - Shown in Leatherite Vinyl Black (70) 14dia x 16.5H - 21.5H

Price As Stocked \$250



Pneumatic swivel stool with 10" pneumatic lift - Shown in Leatherite Vinyl Black (70) 14dia x 22.5H - 32.5H

\$294

Starting At...

INstock Vinyl - File Buddy





Storage Cabinets



9336-S72L

Storage Cabinet with one fixed center shelf, three adjustable shelves

Shown in Desert Putty (DPT) 36W x 18D x 72H \$516 Price As Stocked.



9336P-S72L

Storage Cabinet (Looped Full Pull) with one fixed center shelf, three adjustable shelves - Shown in Desert Putty (DPT) 36W x 18D x 72H

Price As Stocked



9336-S72L shown in Black (BLK)



9336-S72L shown in Light Grey (LGR)



9336P-S72L shown in Black (BLK)



9336P-S72L shown in Light Grey (LGR)



9336-2S1



9336P-2S1

\$373



9336P-2S1 Storage Cabinet (Looped Full Pull) Shown in Light Grey (LGR) 36W x 18D x 27.125H

INstock Finishes - Storage Cabinets



Black BLK





9336P-S42L

9336P-S42L Storage Cabinet (Looped Full Pull), one fixed center shelf, one adjustable shelf

Shown in Light Grey (LGR) 36W x 18D x 42H . \$416 Starting At ..

9336-S42L Storage Cabinet One fixed center shelf, one adjustable shelf - Not shown snown 36W x 18D x 42H Starting At.....



Tables



Alba Tables (page 32-33) shown in Tiger Maple (TMP) with Tungsten Legs (TUN) and Built-up Self Edge with Caprice (page 88) seating in CF Stinson Elderberry, Chestnut (YESS).

Alba

Designed by Zooey Chu to complement today's casual business environments, Alba looks at ease anywhere people gather. The full range of Global laminates and five different edge treatments make Alba easy to coordinate with all Global desking and modular furniture products.



INstock Alba Models



GRT8WLTMME

GRT10WLTMME 10' x 48" Racetrack Table with matching T-mold wood grain edge and ladder base Shown far above in Dark Espresso (DES) with Black ladder base with Synopsis seating 48W x 120D x 29H

Price As Stocked \$1451

GRTBWLTMME 8' x 48" Racetrack Table with matching T-mold wood grain edge and ladder base Shown in Avant Honey (AWH) with Black ladder base 48W x 96D x 29H Price As Stocked. \$1039

GRT6LTMME 6' x 36" Racetrack Table GRTELTMME 6' x 36" Racetrack Table with T-mold wood grain edge and ladder base Shown oppositie page in Avant Honey (AWH) with Black ladder base with Roma seating 36W x 72D x 29H Price As Stocked \$902



GC42CFTMME

Round Top Laminate Meeting Table Shown in Avant Honey (AWH) with Black ladder base 42dia x 29H Price As Stocked. \$640



GC42SFTMME

Square Top Laminate Meeting Table Shown in Avant Honey (AWH) with Black ladder base 42W x 42D x 29H \$640 Price As Stocked

INstock Finishes - Alba





G42CFTMME & G42SFTMME - Avant Honey [AWH] with Black legs.
GRT10WLTMME, GR8WLTMME & GR6LTMME - Avant Honey [AWH] and Dark Espresso [DES] with Black legs.



GR6LTMME 6' x 36" Racetrack Table with T-mold edge and ladder base. Shown in Avant Honey with Black base with Roma seating (page 62-63).

Alba Edge Options

Rectangular Top



Racetrack Top

Elliptical Top

Round Top

Square Top

Laminate Boardroom **Boat Shape**

From small meeting rooms to large boardrooms, Global has a complete selection of meeting and conference tables to meet your business needs. With a variety of contemporary styles, you can customize your choice of top shape and base. The durability of this top quality laminate will provide years of lasting beauty.



INstock Boat Shape Laminate Models







Boat Shaped Top

Built-Up Edge





10' x 48" Boat Shaped Table with Built-up Self Edge and Slab Bases Shown in Avant Honey (AWH) 48W x 120D x 29H \$1360 Price As Stocked.



GCT8WBXBU

8' x 48" Boat Shaped Table with Built-up Self Edge and Slab Bases Shown in Avant Honey (AWH) 48W x 96D x 29H \$1119 Price As Stocked.



GCT6BXBU

6' x 36" Boat Shaped Table with Built-up Self Edge and Slab Bases Shown in Avant Honey (AWH) 36W x 72D x 29H Price As Stocked



GCT10WBX2BU shown in Quartered Mahogany (QTM)



GCT8WBXBU shown in Quartered Mahogany (QTM)



GCT6BXBU shown in Quartered Mahogany (QTM)

INstock Finishes - Boardroom





Avant Honey [AWH], Quartered Mahogany [QTM].

Laminate Boardroom Racetrack Shape

Tables are designed to stand alone or can be used with any of Global's desking or modular furniture product series. Tables are made from thermally fused, high performance laminate for easy maintenance. This top quality laminate provides strength and durability for long lasting performance.



INstock Racetrack Shape Laminate Models







Bullnose Edge



GRT10WABN

10' x 48" Racetrack Table with Bullnose Edge and Arched Bases Shown in Avant Honey (AWH) 48W x 120D x 29H \$1331 Price As Stocked ...



GRT8WABN

8' x 48" Racetrack Table with Bullnose Edge and Arched Bases Shown in Avant Honey (AWH) 48W x 96D x 29H Price As Stocked



GRT6ABN

6' x 36" Racetrack Table with Bullnose Edge and Arched Bases Shown in Avant Honey (AWH) 36W x 72D x 29H Price As Stocked.



42" Round Table with Cross Base Shown in Avant Honey (AWH) 42W x 29H Price As Stocked





GRT10WABN shown in Quartered Mahogany (QTM)



GRT8WABN shown in Quartered Mahogany (QTM)



GRT6ABN shown in Quartered Mahogany (QTM)



shown in Quartered Mahogany (QTM)

Junction

Junction is an affordable solution for boardroom, classroom and presentation room applications. Freestanding configurations are also possible by adding legs, allowing worksurfaces to be easily reconfigured while providing flexibility for changing classroom and boardroom environments.






Above: JNR2448 Rectangular Top and JNHFS2454 (Half Round Top) in Tiger Maple (TMP) laminate and GJNLEG24 legs in Tungsten (TU2) with Global Accord (page 42-43) seating. Total Price as shown Starting At (seating not included) **\$2438**.

Top of Page: JNRU2472 Rectangular Table Tops and JNSS2424 Keystone Table Top in Winter Cherry (WCR) laminate, and GJNLEG24 legs in Tungsten (TU2) with Roma seating (page 62-63). Total Price as shown Starting At (seating not included) **\$3346**.

Junction Features:



A. A shared leg configuration provides more legroom and decreases the overall costs. **B.** Options include: Modesty Panel with integrated wire trough and / or large Electrical Manager. **C.** Glides are standard, casters are optional. **D.** Optional Power/Data Module.

Junction Table Top Shapes:









Rectangular

Half Round

Trapezoid

Keystone

Sample Packages:



Layout Junction A

2 [JNR2448] 2 [JNHFS2448] 4 [GJNLEG24] 2 [JNLEG]




 $\textbf{Layout Junction B} \ (\text{shown top of page})$


4 [JNRU2472] 4 [GJNLEG24]

1 [JN5S2424] 2 [JNLEG]

Bungee

Bungee comes complete with table tops, legs and Bungee cords, allowing quick and easy reconfiguring of table settings without using any tools. The multi-usage Bungee Tables are an affordable investment for growing companies looking for versatile and efficient meeting solutions. Ideal for classrooms, training rooms and boardroom settings.





Above: Bungee cords connect tables securely and may be arranged without risk of damage to tops or connectors. The innovation lies with the unique "bubble molding" edge design which compresses under the tension of the cords and creates a seal that serves to locate and align interconnected tables.

Top of Page: B2036RES Rectangular Table Tops with B36MP13 Modesty Panels in Avant Honey (AWH) laminate with Spider Legs in Black with Sonic seating (page 94). Total Price as shown Starting At (seating not included) **\$7112.**

Bungee Package Configurations:



Meeting Open Heirarchy (seats 12)



Starting At......\$44

Bungee Leg Options:



A. Tapered with Casters - Tapered legs for a functional appeal. **B.** Tapered with Glides - Glides are adjustable. **C.** Spider with Casters - Optional locking casters adjust 3mm to 10mm in height. **D.** Spider with Glides - Spider legs project a progressive style.

Mobile Flip Top Nesting Table





An easy-to-release mechanism allows the table top to be flipped and "nested" together to save space when not in use. Available on specific models only.

Folding Tables

Folding Tables have protective plastic corners, vinyl T-mold edging and a locking mechanism.

*Price shown is FOB Global distribution center, not delivered pricing. All orders will be charged freight, except orders containing other Global products totalling \$2,000 list or more, before adding folding tables. Any Inside Delivery & Set-up charge for these products must be quoted



GNFFT3072*

INstock

Rectangular Folding Table Shown in Grey (GRY) 72W x 30D x 29H Price As Stocked.

INstock Finishes -Folding Tables



Walnut [W], Grey [GRY].



Table Dolly accommodates all rectangular folding tables. Tables stack up to 10 high Black finish 82W x 26D x 7H

Starting At \$914

FTD96 Table Dolly accommodates 8' rectangular folding tables. Tables stack up to 10 high Black finish - Not shown 96W x 26D x 7H

Starting At..

Lite-Lift II Tables

Lite-Lift II is ideal for applications that require a lightweight and easy to clean folding table. Table tops are polypropylene and fully water resistant.

*Price shown is FOB Global distribution center, not delivered pricing. All orders will be charged freight, except orders containing other Global products totalling \$2,000 list or more, before adding folding tables. Any Inside Delivery & Set-up charge for these products must be quoted



FRT72B*

Lite-Lift II Folding Table Shown in Oyster Grey 72W x 30D x 29.25H \$247 Price As Stocked

INstock Finish -Lite-Lift II Table





Lite-Lift II Folding Table

Shown in Oyster Gre 48W x 24D x 29.25H Starting At.. \$186

FRT60B* Lite-Lift II Folding Table

Not shown 60W x 30D x 29.25H Starting At

FRT96B* Lite-Lift II Folding Table Not shown 96W x 30D x 29.25H Starting At..

Glass Top Occasional Tables

G Tables have a polished edge glass top set in a round or square leg steel frame.



AG3 End Table with square legs 24W x 20D x 20.5H

AG2 Coffee Table with square legs

Not shown 30W x 30D x 15.5H Starting At \$1011



XG3 End Table with round legs 24W x 20D x 20.5H

Starting At ..

XG2 Coffee Table with round legs

Not shown 30W x 30D x 15.5H \$1011

Laminate Occasional Tables

Ideal for reception areas - colors coordinate with all Global desks, conference tables and accessories.



GCYP3021

GCYP3021 Plinth Cylinder Table with recessed base - Shown in Avant Honey (AWH)

GCY3021 Cylinder Table with flush base

30dia x 21H Starting At.



GCU2421

GCU2421 Cube Table with flush base Shown in Black (BLK) 24W x 24D x 21H

GCUP2421 Plinth Cube Table with recessed base - Not shown 24W x 24D x 21H Starting At.....

Starting At ..

Dawson Tables

Dawson Tables feature elegant lines and details and were specifically created to offer a design-sensitive look that coordinates with the wood finishes and details of Global's lounge seating and casegoods.



Shown above left to right 3374-G in Walnut (TWM) finish with glass top, 3376-G in Walnut (TWM) finish with glass top, 3374-G in Walnut (TWM) finish with glass top. Shown with Prairie seating (page 85) in CF Stinson Seagrass, Bamboo (Y573) with Walnut (TWM) legs.





3374-W Square End Table with Wood Veneer Top - Not shown 22W x 22D x 17H Starting At......\$915



Starting At.......\$1400

3375-G Square Coffee/Corner Table with Glass Top - Shown in Maple (AVM) 33W x 33D x 15H Starting At.....\$1400

Glass Top - Shown in Walnut (TWM) 42W x 21D x 15H

Citi Tables

Citi Tables complement the contemporary timeless decor of many offices.



INstock

Starting At

7885 End Table with Laminate Top 24W x 20D x 20H Price As Stocked **\$508**

7887 Coffee Table with Laminate Top Not shown 40W x 20D x 15H

\$529



7886

7886 End Table with Glass Top 24W x 20D x 20H Starting At**\$71**

7888 Coffee Table with Glass TopNot shown
40W x 20D x 15H
Starting At......**\$824**

Wind Tables

Classic, contemporary and refined are the words most often used to describe the Wind Table series. Wind Tables are available in coffee and end table formats as well as standard-height meeting or dining tables.





3870 Round Corner Table with Laminate Top - Shown in Constellation Java (CSJ) with Chrome (CH)
24W x 24D x 17H
Starting At. **\$626**



3356



Seating



Aspen (page 69) shown in Allante, White (A48E). Princeton (page 4-5) shown in Winter Cherry and White (WWC).

Global Accord

This award-winning series features classic styling with a finely detailed polished aluminum arm. The sling style back is upholstered with rolled and pleated details, and is available in an array of fabrics, vinyls or fine Italian leathers. Designed by Zooey Chu.



INstock Global Accord Models



2670-4 High Back Tilter - Fabric Shown in Softhide, Onyx (SO47) 25W x 25D x 44H

2670LM-4 High Back Tilter - Leather/ Mock - Not shown Starting At..




Softhide, White



2671-4 Medium Back Tilter - Fabric Shown in Softhide, Onyx (SO47) 25W x 25D x 37H

2671LM-4 Medium Back Tilter -Leather/Mock - Not shown Starting At





A. Sling style back with rolled and pleated details (Global Accord). B. Breathable mesh back (Global Accord Mesh). C. Lumbar area provides additional support. D. Polished aluminum arms with soft touch armrests. E. Standard polished cast aluminum base. F. Optional Black finish base (non-stocked option)

INstock Vinyl - Global Accord



Features:









Global Accord Mesh

The breathable mesh back promotes airflow and comfort while gently supporting the natural curve of the spine to reduce fatigue. Designed by Zooey Chu.



INstock Global Accord Mesh Models



Distant O

2676-4 Mesh High Back Tilter - Fabric Shown in Urban, Granite Rock (UR20/ VU19) 25W x 25D x 44H

2676LM-4 Mesh High Back Tilter -Leather/Mock - Not shown Leather/Mock Starting At \$1037



2676-4 shown in Urban, Black Coal (UR22/VU19)



Natask O

2677LM-4 Mesh Medium Back Tilter -Leather/Mock - Not shown Leather/Mock Starting At...... \$1001



2677-4 shown in Urban, Black Coal (UR22/VU19)

Additional Mesh Colors (normal lead time applies)



INstock Fabrics - Global Accord Mesh



Urban - Granite Rock [UR20], Black Coal [UR22] Mesh - Coal Black [VU19]

Seating | 43

Concorde

Concorde seating represents the executive standard in seating. Revolutionary push button controls located on the armrest provide state-of-the-art ergonomic adjustment for exceptional comfort and support.

Ergonomic Features: A, B, C, D, E, L, M, N, Q, T



INstock Concorde Model



Executive 24 Hr High Back Synchro-Tilter Deluxe Shown in Contract Leather. Black

(D534) 28.5W x 27D x 50H

Price As Stocked ... Fabric Starting At \$2826 \$2095

Additional Concorde Models (normal lead time applies)



2409 Presidential High Back Synchro Tilter Deluxe Starting At \$4519



2406-18 Pulsor Multi-Tilter Deluxe Starting At \$3428



2425 Executive 24 Hr Low Back Synchro-Tilter Deluxe Starting At \$2021

Features:



A. Push button adjustment - Simply push to activate control. B. Tilt Lock Adjustment - Releases the chair tilt into a free float position that follows the user's movement providing continuous support through a full range of motions. C. Seat Height Adjustment - Adjusts the seat height to accommodate the full spectrum of body sizes. D. Sliding Seat Adjustment - Slide the seat in and out to match the length of your thighs. ${\bf E}_{{\bf \cdot}}$ Back Height Adjustment - Lifts easily into one of six preset positions to provide superior lumbar support and maintain the natural 'S' curve of the back.

INstock Leather - Concorde



Contract Leather - Black [D534]

Softcurve

The tufted upholstery details and plush comfort make Softcurve a prestigious choice for executive, managerial and guest seating applications.

4690LM-3 Ergonomic Features: A, B, C, F, G, H, M, N, S 4696LM-4 & 4697LM-4 Ergonomic Features: A, B, C, M, N, S



INstock Softcurve Models



High Back Multi-Tilter with height adjustable arms (SC) - Shown in Leather/Mock Leather Black (450/550) 26W x 27D x 45.5H Price As Stocked



High Back Tilter with cast aluminum arms and base - Shown in Leather/Mock Leather Black (450/550) 25W x 28D x 43H Price As Stocked



Medium Back Tilter with cast aluminum arms and base - Shown in

Leather/Mock Leather Black (450/550) 25W x 26D x 37.5H Price As Stocked

Additional Softcurve Models (normal lead time applies)



4690LM-2 High Back Knee-Tilter Starting At \$1157



Multi-Tilter Starting At \$1007



4696LM-2 High Back Knee-Tilter Starting At \$1179



4698LM Armchair Starting At \$891

Features:



A. Height Adjustable Arms (SC) with soft touch urethane armcaps on 4690LM-3. B. Polished aluminum arms with a partial wrap around on 4696LM-4 and 4697LM-4. **C.** Black High Spider Base. **D.** Polished Aluminum Base

INstock Leather - Softcurve



Arno

Arno and Arno Deluxe feature perforated leather upholstery panels, one in the seat and one in the back. This allows trapped air to escape from the cushions.

Ergonomic Features: A, B, C, N, S



INstock Arno Model




INstock

High Back Tilter - Shown in Leather/ Mock Leather Black (450/550) 25W x 29D x 42H Price As Stocked\$346



Features:







A. Perforated leather inserts. B. Standard plastic arm. C. Flat, five star base with casters.

Additional Arno Models (normal lead time applies)



4009 High Back Tilter Starting At \$431



4003-SC Medium Back Conference Chair with self centering cylinder Starting At \$393



INstock Leather - Arno



450

Tamiri

A complete line of executive, managerial, multi-task and sled base guest seating. Tilter models offer tilt lock and pneumatic seat height controls. Several models are available with wood arms and wood trimmed bases.

Ergonomic Features: A, B, C, M, N, S



INstock Tamiri Models



Materia



INjoto als

Low Back Tilter - Shown in Leather/ Mock Leather Black (450/550) 25W x 26.5D x 39H Price As Stocked\$541



IMotock

Features:





A. Fixed height, impact and scuff resistant curved arms with perforated leather pads are standard. B. Perforated, breathable leather panels in the seat and back provide long-term comfort through better ventilation.

Additional Tamiri Models (normal lead time applies)



4520-3 High Back Multi-Tilter with height adjustable arms (TD) Starting At \$821



4521-3 Medium Back Multi-Tilter with height adjustable arms (TD) Starting At \$743



4528-6 Low Back Task with height adjustable arms (TD) Starting At \$534



4966-2 High Back Knee-Tilter with wood arms and base Starting At \$1019

INstock Leather - Tamiri



Arturo

Arturo's deluxe tilter models come standard with pneumatic seat height adjustment, infinite tilt lock and forward seat tilt. Executive Back model features extra height and a padded headrest for additional support.

Ergonomic Features: A, B, C, F, M, N, S




INstock Arturo Models





Features:







A. Executive Headrest provides an additional 7 inches of head and neck support for executive applications. **B.** Overstuffed, upholstered arms – plush cushioning for extra comfort. **C.** Finely detailed stitching pattern - adds comfort and style.

Additional Arturo Models (normal lead time applies)



3993 Low Back Tilter



3994 Armchair

INstock Leather - Arturo



Kate

2811-4 Ergonomic Features: A, B, C, N 2811-8 Ergonomic Features: C, N Fully upholstered in fabric or leather, Kate is available with two different mechanisms, features pneumatic seat height adjustment and a beautiful, polished aluminum base with twin wheel hooded casters.



2811LM-4 - Leather/Mock - Not shown Starting At......\$1248



2811LM-8 - Leather/Mock - Not shown Starting At......\$1216









A. Fixed seat cushion sits perfectly within the curved frame for maximum comfort. **B.** Finely upholstered closed arm gently angles towards the user. **C.** Standard polished aluminum die-cast base with twin wheel hooded casters.





Troy

Ergonomic Features: A, B, C, M, N, S

Troy features luxurious, gathered Leather/Mock Leather upholstery. From executive suites to conference rooms, this versatile series provides style and comfort for a variety of settings.





Features:





 $\textbf{A.} \ \ \textbf{Upholstered arms-plush cushioning for extra comfort.} \ \ \textbf{B.} \ \ \textbf{Finely detailed stitching pattern-adds comfort and style.}$

Karizma

Ergonomic Features: A, B, C, M, N, S



2760-4 Executive High Back Tilter -Fabric - Not shown 25W x 27D x 47H



Karizma's unique True Response™ Support System adjusts automatically to follow the user's body movements. The backrest is attached with three elastomeric bushings located in the middle of the lumbar area. Designed by Zooey Chu.

Features:









A. Polished aluminum back frame. **B.** Polished aluminum arms with self-skinned urethane armcaps. **C.** True Response™ technology flexes with you as you move. **D.** Arched polished aluminum spider base. Available in Black as an option.





Shadow

Ergonomic Features: A, B, C, E, H, L, M, N, Q



2710 Executive High Back Synchro-Tilter with polished aluminum arms and base - Fabric - Shown in Oxygen, Nero (OX10) 28W x 28D x 46H

Starting At.

2710L Executive High Back Synchro-Tilter with polished aluminum arms and base - Leather - Not shown

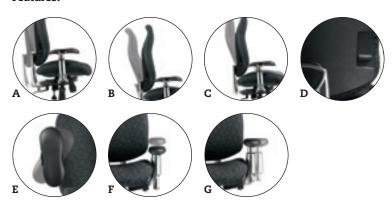
\$1350



2711L Medium Back Synchro-Tilter with polished aluminum arms and base - Leather - Shown in Genuine Leather, Graphite (477)
28W x 27D x 39H
Starting At \$1724

Shadow's True Response™ Support System was designed to encourage movement while automatically adjusting to your body's seated position. Designed by Zooey Chu.

Features:



A. Seat Depth - Attached with four rubberized bushings results in a new "floating" seat concept, encouraging proper posture and constant muscle contact. B. Back Movement - Backrest is attached with three rubberized bushings which allow the backrest to flex and move in any direction, adjusting automatically to the user's movements. C. Synchro-Tilter - When the user tilts back, the angle of the back and seat adjust at a two-to-one ratio. D. Lumbar Movement - The lumbar area of the backrest can be height adjusted up and down until support is centered in the right spot. E. Arm Rotation - The armcap swivels 30° left or right and positively locks into position. F. Arm Height - 4-inch vertical travel allows the arm to raise and lower to accommodate different users. G. Arm Width - Arms slide closer to and away from the seat to accommodate generous, average and slender users.

Triumph

Ergonomic Features: A, B, C, D, E, F, G, H, M, N, Q, S

Triumph offers active ergonomics in an Executive Task chair with lumbar support that adjusts both horizontally and vertically. Additional features include a seat depth adjustment to accommodate the length of your thighs. Designed by Zooey Chu.





Features:







A. Seat Slider (MD) - Sliding seat provides two inches of seat-depth adjustment with an easily accessible lever on left side of the chair. **B.** Standard Base - Base is polished die cast aluminum (B5) and complements the polished aluminum back trim. **C.** Adjustable Lumbar Support - The polished aluminum back trim is part of the adjustable lumbar support. The lumbar can be adjusted horizontally by turning the knob, and vertically by moving the slider up or down. It is the ultimate adjustment for exactly the right fit.

Priority

8490 & 8491 Ergonomic Features: A, B, C, J, M, N 8490-4 & 8491-4 Ergonomic Features: A, B, C, M, N, S





Priority's slim, sleek profile incorporates a compression-molded wood back that follows and supports the ergonomic contours of the spine. Models can be upholstered in leather, fabric or in any combination.

Features:









A. The arm design wraps around the back profile to accent the series' slim style and is available in chrome, black or tungsten finishes. **B.** Knee-tilt mechanism features a convenient, side tension adjustment and an independent multi-position tilt-lock. **C.** Injection molded glass filled nylon base. Polished aluminium die cast base is shown above. **D.** A complementary side and guest chair is available with a steel cantilevered base in chrome, black or tungsten finishes.

Auburn

Ergonomic Features: A, B, C, M, N, S



3767 with optional aluminum base (ALU)

3767 - High Back Tilter with standard black base - Not shown Starting At.....\$1122 Auburn provides beautiful transitional styling and comfort. The unique arm frame is formed from cast aluminum for exceptional strength with armcaps finished in soft, self-skinned urethane (SSU) making the surface extremely durable to the touch. A polished aluminum arm frame and base are available as an option.

Features:









A. Tilting mechanism and standard Black base. **B.** Polished aluminum arm frame (Optional - Add \$238 list). **C.** Polished aluminum base (Optional - Add \$238 list). **D.** Wood capped steel base (Optional - Add \$300 list).

Beacon

3780, 3781, 3786 & 3787 Ergonomic Features: A, B, C, M, N, S 3785 & 3788 Ergonomic Features: M, N

Beacon blends traditional lines to create exceptional contemporary beauty. The back has been designed with precise piping details and a rolled-top backrest. Decorative options include an aluminum base and nail head trim on the face of the arms.



3780 with optional aluminum spider base (B5)



with optional wood canned base (B4M)

3767 (B4M) High Back Tilter with wood

capped base - Shown in Leather Mock Leather, Black (450/550)

\$1422

28W x 28D x 46.5H

Starting At...

with optional decorative nail head trim (NS)

3788 - Armchair four legged baseNot shown 29.5W x 27D x 39H Fabric Starting At \$104 Leather/Mock Starting At \$139

Features:





A. Decorative nail head trim (NS) tacking on arm face (Optional - Add \$29 list). B. Aluminum spider base - B5 (Optional - Add \$105 list).

Flexar

Ergonomic Features: A, B, C, J, L, M, N

Flexar is designed with an executive style loop arm that pivots in three spots as the chair tilts. This articulating arm allows the chair back to recline more rapidly than the seat, so the operator's feet are not lifted off the floor while the chair is tilting.





3613LM-2 Medium Back Synchro Knee-Tilter - Leather/Mock - Shown in Genuine Leather, Graphite (477) 25W x 25D x 38H Starting At......\$1029



A. Sophisticated arm pivots at three points to allow smooth, synchronized seat and back movement. **B.** Base and frame are standard in a Tungsten colored finish (TUN).

Mirage

Ergonomic Features: A, B, C, M, N, S

Mirage is a stylish option for managerial and meeting room seating. Choose from two back heights, standard with both a polished aluminum loop arm and spider base.





Features:





A. Polished aluminum loop arm. B. Arched polished aluminum spider base.

Proietto

Ergonomic Features: A, B, C, D, E, F, G, H, M, N, Q, S

This elegantly designed series features high and medium back task chairs as well as a complementary side chair. Sleek mechanisms and distinctive stitch details give Proietto its unique styling.



8601-1 High Back Synchro-Tilter Shown in Maharam Shuttle, Rapid 25.5W x 28D x 40.5H Fabric Starting At . Leather Starting At.

8601-1AL High Back Synchro-Tilter with optional Polished Aluminum/ Chrome base and arms - Not shown 25.5W x 28D x 40.5H

Fabric Starting At Leather Starting At... \$980



8602-1 Medium Back Synchro-Tilter Shown in Maharam Shuttle, Rapid 25.5W x 28D x 38H

Fabric Starting At \$760 Leather Starting At.

8602-1AL Medium Back Synchro-Tilter with optional Polished Aluminum/ Chrome base and arms - Not shown 25.5W x 28D x 38H

Fabric Starting At ... Leather Starting At. \$910



8606 Side Chair - Shown in Maharam Shuttle, Rapid 25.5W x 24.5D x 36H

Fabric Starting At . \$600 Leather Starting At.

8606CH Side Chair with optional Chrome frame - Not show 25.5W x 24.5D x 36H Fabric Starting At Leather Starting At. \$936

Features:





A. Sleek Italian synchro mechanism. B. Polished Aluminum/chrome (ALU) or Tungsten (TU) base and arms for task models (Optional - Add \$150 list). Side chair available with Chrome (CH) frame (Optional - Add \$65

M9

Ergonomic Features: A. B. C. L. M. N



with optional polished aluminum base (ALU)

8635 (ALU) High Back Synchro-Tilter with Polished Aluminum base Shown in DesignTex Well Rounded, Fog 28W x 28D x 46H Fabric Starting At Leather Starting At... \$1225

8635 High Back Synchro-Tilter

Not shown 28W x 28D x 46H \$1075 Fabric Starting At \$1292



8636 (back view) with optional polished aluminum base (ALU)

8636 (ALU) Medium Back Synchro-Tilter with Polished Aluminum base Shown in DesignTex Well Rounded, Fog 28W x 28D x 38.5H Fabric Starting At Leather Starting At ... \$1120

8638 Medium Back Synchro-Tilter Not shown 28W x 28D x 38.5H \$970 Fabric Starting At . Leather Starting At.. \$1186 M9 seating was developed and engineered for moderate to high task usage. The series includes a high back task with adjustable headrest, a mid back task chair and side chair.



with optional polished chrome base (CH)

8637 (CH) Side Chair with Chrome frame - Shown in DesignTex Well Rounded, Fog (WR57) 22.5W x 27.5D x 38H \$640 Fabric Starting At . Leather Starting At..

8637 Side Chair - Not shown 22.5W x 27.5D x 38H Fabric Starting At ... Leather Starting At ...

Features:





A. Height adjustable arms. B. Built-in seat slider mechanism.

Enterprise

Enterprise's gently sculpted seat and back cushions provide comfortable lateral and lumbar support. With your choice of six mechanisms on ergonomic models, Enterprise can accommodate a complete range of tasks in any work environment.

4560 & 4561 Ergonomic Features: A, B, C, M, N, S



INstock Enterprise Models



High Back Tilter - Shown in Sprinkle, Cabernet (S101) 24.5W x 27D x 45H Price As Stocked \$445




Low Back Tilter - Shown in Sprinkle, Cabernet (S101) 24.5W x 26.5D x 39H Price As Stocked



Armchair - Shown in Sprinkle, Black (S110) 24.5W x 26.5D x 37H Price As Stocked \$424

Features:



 $\boldsymbol{\mathsf{A.}}$ Stylish molded black polyurethane curved arms $\, {f B.} \,$ Gently sculpted back and seat provide lateral and lumbar support.

INstock Fabrics - Enterprise









Sprinkle - Cabernet [S101], Sapphire [S106], Black [S110], Graphite [S111]. 4565 stocked in Black [S110] only.



4560 shown in Sprinkle, Sapphire (S106)



4560 shown in Sprinkle, Black (S110)



4560 shown in Sprinkle, Graphite (S111)



4561 shown in Sprinkle, Sapphire (S106)



4561 shown in Sprinkle, Black (S110)



4561 shown in Sprinkle, Graphite (S111)

Synopsis

A family of products with exceptional value and a transitional design defines Synopsis. Features include a compound curved back for maximum comfort and double stitch detailing which highlights the upholstery. Designed by Zooey Chu.

5090-4 & 5091-4 Ergonomic Features: A, B, C, M, N, S



INstock Synopsis Models



5090-4 High Back Tilter - Fabric Shown in Urban, Beach Day (UR15) 24.5W x 26.5D x 43.5H

5090LM-4 High Back Tilter - Leather/ Mock - Not shown Starting At..



5090-4 shown in



5090-4 shown in Urban, Black Coal (UR22)



5091-4 Medium Back Tilter - Fabric

Shown in Urban, Beach Day (UR15) 24.5W x 26.5D x 39.5H Price As Stocked

5091LM-4 Medium Back Tilter -Leather/Mock - Not shown



Urban, Granite Rock (UR20)



Urban, Black Coal



5092 Armchair - Fabric - Shown in Urban, Beach Day (UR15) 25W x 26D x 37H Starting At.

5092LM Armchair - Leather/Mock Starting At

Features:





A. Tilters and armchair feature modern appearing fixed fiberglass reinforced nylon arms with rubberized self skinned urethane arm pads. B. Compound curved back.

INstock Fabrics - Synopsis







Urban - Beach Day [UR15], Granite Rock [UR20], Black Coal [UR22]

Synopsis

Choose from two back heights and either a Multi-Tilter or Tilter mechanism. Synopsis is available in a variety of textiles including fabric, vinyl and leather.

5080-3 & 5081-3 Ergonomic Features: A, B, C, D, E, F, G, H, M, N, Q, S



INstock Synopsis Models



5080-3 High Back Multi-Tilter with height & width adjustable arms (3B) - Fabric Shown in Urban, Beach Day (UR15) 24W x 25D x 46H Price As Stocked

5080LM-3 High Back Multi-Tilter Leather/Mock - Not shown Starting At.....



5080-3 shown in Urban, Granite Rock (UR20)



Urban, Black Coal



5081-3 Medium Back Multi-Tilter with height and width adjustable arms (3B) Shown in Urban, Beach Day (UR15) 24W x 25D x 42H

Price As Stocked 5081LM-3 Medium Back Multi-Tilter

Leather/Mock - Not shown

5081-3 shown in Urban, Granite Rock (UR20)



Urban, Black Coal

Features:









A. Multi-tilters feature 3B arms with height adjustment. B. Multi-tilters feature 3B arms with width adjustment. C. Multi-tilters feature a decorative shroud, which covers the height adjustable ratchet back. D. Compound curved back.

INstock Fabrics - Synopsis







Urban - Beach Day [UR15], Granite Rock [UR20], Black Coal [UR22]

Supra

Value, style and comfort all in one series. Supra is defined by superior practicality in so many office applications. The popular choice for management, meeting room and guest seating. Designed by Zooey Chu.

5330-4 & 5331-4 Ergonomic Features: A, B, C, M, N, S 5332 Ergonomic Features: M, N



INstock Supra Models



INstock 3 DAY

5330-4 High Back Tilter - Fabric Shown in Sprinkle, Sapphire (S106) 26W x 27D x 42H Price As Stocked

5330L-4 High Back Tilter - Leather Not shown Starting At.....**\$854**



5330-4 shown in Sprinkle, Black (S110)



5330-4 shown in Sprinkle, Graphite (S111)



Shown in Sprinkle Samphire (\$106)

5331-4 shown in

Sprinkle, Black (S110)

5331L-4 Medium Back Tilter - LeatherNot shown
Starting At......**\$762**

5331-4 shown in

Sprinkle, Graphite (S111)



INstock

5332 Armchair with four legged base Fabric - Shown in Sprinkle, Sapphire (S106) 25W x 25.5D x 36H Price As Stocked\$362

5332L Armchair with four legged base Leather - Not shown Starting At......\$683



5332 shown in Sprinkle, Black (S110)



5332 shown in Sprinkle, Graphite (S111)

Features:



A. Protective outer back is made from impact resistant polypropylene for additional durability. B. Sculpted armcap made from durable self-skinned urethane. C. Tungsten (TUN) finish steel base is optional. D. 5332C Armchair features four legged base on casters.

INstock Fabrics - Supra







Sprinkle - Sapphire [S106], Black [S110], Graphite [S111]

Supra X

Supra X is the perfect complement of affordable ergonomic task seating designed for contemporary appearance and comfort. Designed by Zooey Chu.

Ergonomic Features: A, B, C, E, G, H, M, N, S



INstock Supra X Model

Additional Supra X Model Features: (normal lead time applies)















5336-3 Medium Back Multi-Tilter with height adjustable arms (SC) - Fabric Shown in Sprinkle, Sapphire (S106) 25.5W x 23D x 38.5H Price As Stocked.

5336L-3 Medium Back Multi-Tilter Leather - Not shown



Sprinkle, Black (S110)





5337L-6 Medium Back Task - Armless Leather - Not shown Starting At.. \$595

A. Lumbar Support - Adjustable levers on the back of each model. B. Standard Arm - Adjustable height, forward swept arms with kidney shaped urethane armcaps (SC). **C.** Tungsten Base (UT) - Five legged arched metal base in Tungsten finish. D. Base and Casters - The base is made from reinforced Nylon with standard carpet caster. **E.** Seat and Backrest - Features a compound curved shape which provides wrap around for greater comfort. **F.** Auto Back Angle - The back articulates on a concealed hinge mechanism. This allows the back to match the user's seating position.

INstock Fabrics - Supra X







Sprinkle - Sapphire [S106], Black [S110], Graphite [S111]

G20 - the highest quality office seating created to bring harmony to form and function. G20 is a synchronized tilter that adjusts to body weight automatically. Sweeping cast aluminum lines complete the sharp and polished profile.



Check for availability in your region



Loover

Automatically the right tilt-tension for every user! The wire mesh and synchronized mechanism incorporates the next generation of intuitive ergonomics. Loover senses the user's weight and automatically adjusts the tension of the tilting action to accommodate each user.





2661-8

Nstock [

SDAY

2661-8 High Back Weight Sensing Synchro-Tilter - Fabric - Shown in Vue Mesh, VU19 and Urban, Beach Day (UR15) 25.5W x 25D x 42H Price As Stocked\$695

2661L-8 High Back Weight Sensing Synchro-Tilter - Leather - Not shown Starting At\$89



2661-8 shown in Urban Granite Rock (UR20)



2661-8 shown in Urban Black Coal (UR22)



2662-8

Nstock 3DAY

2662-8 Medium Back Weight Sensing Synchro-Tilter - Fabric - Shown in Vue Mesh, VU19 and Urban, Beach Day (UR15) 25.5W x 25D x 39H Price As Stocked \$665

2662L-8 Medium Back Weight Sensing Synchro-Tilter - Leather - Not shown Starting At......\$866



2662-8 shown in Urban Granite Rock (UR20)



2662-8 shown in Urban Black Coal (UR22)

Additional Mesh Colors (normal lead time applies)



INstock Fabrics - Loover



Urban - Beach Day [UR15], Granite Rock [UR20], Black Coal [UR22]

Roma

Designed to do it all, Roma is the perfect 'everywhere' chair. Four back styles. Two arm options. A nesting guest chair. And your choice of fabric, vinyl or leather seat upholstery.

Ergonomic Features: A, B, C, H, M, N



INstock Roma Model



Notes of Osvickship

1906 Mesh Medium Back with fixed arms - Fabric - Shown in Midnight Black (MB) Mesh and Urban, Black Coal (UR22) 25.5W x 23.5D x 38H Price As Stocked \$61

1906L Mesh Medium Back with fixed


arms - Leather - Not shown Starting At\$83

INstock Fabric - Roma



Urban - Black Coal [UR22]

Features:









A. Breathable mesh back provides excellent comfort and support. B. Armcaps feature a durable, self-skinned urethane (SSU) pad. C. Optional RA adjustable height arms available on fixed arm models (add \$54 list) D. Pneumatic seat height adjustment features Global's Soft Descent technology. E. Back tilt locking mechanism. F. Aluminum spider base - B5 (Optional - Add \$105 list). C. Flex-Response Back Support - The Polypropylene Medium Back and the Upholstered Medium Back feature a flexible back construction that provides support, proper spinal alignment and comfort when moving or reaching from a seated position.

Choose from six great mesh colors to make Roma your own!

(normal lead time applies to all colors shown below except for Midnight Black (MB) with Urban Black Coal (UR22) seat)



Autumn Orange (AO) with Match Orange (MT23)



Summer Blue (SB) with Match Blue (MT25)



Spring Green (SG) with Match Green (MT27)



Fall Burgundy (FB) with Match Burgundy (MT29)



Winter Grey (WG) with Match Grey (MT30)



Midnight Black (MB) with Match Black (MT32)

Additional Roma Models (normal lead time applies)



1897 Honeycomb Medium Back with fixed arms - Fabric - Shown in Black Polypropylene Back and Momentum Epic, Pearl (EC80) 25.5W x 23.5D x 38H \$612





1901 Mesh Medium Back - Armless Pabric - Shown in Midnight Black (MB) Mesh Back and Momentum Epic, Pearl (EC80) 19.5W x 23.5D x 38H \$573

1901L Mesh Medium Back - Armless Leather - Not shown Starting At..... \$793



1899 Mesh Medium Back Nesting Armchair - Fabric - Shown in Midnight Black (MB) Mesh Back and Momentum Epic, Pearl (EC80) 25.5W x 23.5D x 38H

1899L Mesh Medium Back Nesting Armchair - Leather - Not shown Starting At......\$795



1899 (nested view)

1898 Honeycomb Medium Back Nesting Armchair - Fabric - Not shown 25.5W x 23.5D x 38H Starting At

1898L Honeycomb Medium Back Nesting Armchair - Leather - Not shown Starting At...



1902 Polypropylene Medium Back - Armless Price Starting At \$573



1903 Upholstered Medium Back - Armless
Price Starting At \$616



1907 Polypropylene Medium Back with arms Price Starting At \$612



1908 Upholstered Medium Back with arms
Price Starting At \$658

Graphic

A contemporary task series with three distinctive back styles. Unique posture mechanism allows both the user and the chair back to pivot from the same point in a natural motion. Designed by Zooey Chu.

Ergonomic Features: A, B, C, H, M, N, Q



INstock Graphic Model



2738MB Medium Posture Back with Mesh Back and Arms - Fabric - Shown in Black Mesh and Replay, Dove (RP33) 25W x 24D x 36H Price As Stocked

2738MBL Medium Posture Back with Mesh Back and Arms - Leather - Not shown








Additional Graphic Model (normal lead time applies)



2748 Medium Back Posture Stool with Polypropylene Back and Arms - Fabric Shown in Black Polypropylene and Replay, Dove (RP33) 25W x 24D x 46H

2748L Medium Back Posture Stool with Polypropylene Back and Arms - Leather Starting At.

Features:



A. Chair back movement. B. Tilt-tension control. C. Armcaps slide forward and back. **D.** Arms move up and down and slide away from seat (WA) by up to 2" to accommodate larger users. E. Two position Tilt-lock adjustment. F. Optional Steel base, Tungsten Steel Finish.

INstock Fabrics - Graphic



Additional Graphic Back Styles (normal lead time applies)





Replay - Caramel [RP21], Dove [RP33], Coal [RP34]

Weev

Beautiful mesh seating at an affordable price. The woven chair back 'breathes and gives' as the user leans into it, removing pressure points along the spine. The builtin lumbar support is flexible, reshaping to match and support the users' body profile.

Ergonomic Features: A, B, C, F, G, H. M, N, Q, S



INstock Weev Model




2221-3 Medium Back Multi-Tilter Shown in Urban, Beach Day (UR15) $25W \times 24D \times 39H$

Additional Weev Model (normal lead time applies)



2220-3 High Back Multi-Tilter Shown in Designtex Delaine, Marble (DE54) 25W x 24D x 42H \$595 Starting At...

Features:



A. Breathable mesh back with built-in lumbar support. B. Weightsensing synchro-til mechanism (available on certain models only). **C.** Aluminum spider base - B7A (Optional - Add \$133 list).

Price As Stocked.

2221-3 shown in Urban, Granite Rock (UR20)



INstock Fabrics - Weev








Urban - Beach Day [UR15], Granite Rock [UR20], Black Coal [UR22]

The Tye series offers tremendous value in air-flow mesh technology, as well as style with the standard black mesh/vinyl trim back design. Tye's family of options and comfort make it a continual favorite.

1950-4 & 1951-4 Ergonomic Features: A, C, E, H, M, N, S



INstock Tye Models



High Back Tilter with height adjustable "T" arms (3N) - Shown in Black Mesh, (550) and Jenny, Ebony (JN02) 25W x 26D x 45.5H Price As Stocked



Medium Back Tilter with height adjustable "T" arms (3N) - Shown in Black Mesh, (550) and Jenny, Ebony (JN02) 25W x 26D x 41H Price As Stocked



Armchair - Shown in Black Mesh, (550) and Jenny, Ebony (JN02) 24.5W x 23D x 36H Price As Stocked



Low Back Task Drafting Chair - Shown in Black Mesh, (550) and Jenny, Ebony (JN02) 25W x 26D x 44.5H \$561 Price As Stocked.



1924-6

Low Back Task Drafting Chair Armless - Shown in Black Mesh. (550) and Jenny (JN02) 25W x 26D x 44.5H \$493 Price As Stocked

Additional Tye Models (normal lead time applies)



1950-1 High Back Synchro Tilter
Starting At \$



Synchro Tilter
Starting At \$



INstock Fabric - Tye





Jenny - Ebony [JN02] Mock Leather - Black [550]

Alero

Alero's fully upholstered or breathable mesh back and visually sculptured lumbar adjustment create the perfect blend of comfort and design.

Ergonomic Features: A, B, C, D, E, G, H, M, N, S



INstock Alero Model



Medium Back Multi-Tilter with mesh back and height adjustable arms - Shown in Black Mesh and Jenny, Ebony (JN02) 25W x 24.5D x 40.5H Price As Stocked

Additional Alero Model

(normal lead time applies)



Medium Back Multi-Tilter with mesh back and height adjustable arms - Shown in Black Mesh and Leather, Black (450) 25W x 24.5D x 40.5H Starting At.

Additional Alero Models (normal lead time applies)



1960LM-3 High Back Multi-Tilter with headrest Starting At \$893



1961LM-6 Medium Back Task Starting At \$753




1966LM-4 High Back Tilter with headrest Starting At \$951



1967LM-4 Medium Back Tilter Starting At \$902

Features:



A. Headrest is height and angle adjustable to suit personal preferences. **B.** Lumbar can be moved up and down and in and out for a personal fit. C. Fiberglass reinforced nylon frame is very durable. D. Mesh back is made from elasticized, breathable mesh material that allows air transfer and provides comfortable support. **E.** Arms are height adjustable and feature a "sliding armcap" that can be moved to provide better support (GL). F. Polished aluminum base is optional.

1975 Side Chair Starting At \$588

INstock Fabric - Alero





1961-3 Jenny - Ebony [JN02] 1961LM-3 Leather/Mock Leather - Black [450/550]

Ergonomic Features: A, B, C, D, E, H, J, L, M, N, Q, R, U



6671-2 High Back Synchro Knee-Tilter with mesh back - Shown in Vue Coal Mesh, Black (VU19) 25.5W x 25D x 41.5H Fabric Price Starting At


6670-2 High Back Synchro Knee-Tilter

6671-2 (back view)

6673-2 High Back Synchro Knee-Tilter with upholstered back - Not shown 25.5W x 25D x 41.5H Fabric Price Starting At..

Arti's high-tech design provides enhanced back support and allows the spine to move and flex freely. The chair back articulates like a human spine allowing the chair back to reshape itself and mimic the user's profile automatically responding to body movements and sitting positions. Designed by Zooey Chu.

Features:



A. Aluminum Spider Base. B. Ribbed back support. C. Height adjustable arms. D. Breathable Vue

Additional Mesh Colors (normal lead time applies)



Early 2013 release. Check for availability in your local region

Ride

Ergonomic Features: A. B. C. E. H. J. L. M. O.



2601-1 High Back Synchro Knee-Tilter with plastic back and Tungsten frame Shown in Silhouette Charcoal (SL30) 26.5W x 25D x 41H Fabric Starting At ... Leather Starting At. \$1423




2621-1

2621-1 High Back Synchro Knee-Tilter with Vue Coal Black (VU19) mesh back and Tungsten frame

Shown in Silhouette, Charcoal (SL30) 26.5W x 25D x 41H Fabric Starting At Leather Starting At... \$1335

It is the award-winning 'ride' that will first impress you, with its smooth synchronous tilting action that maintains constant contact and support for your body in all postures.

Features:



A. Arm Pivot & Lock. B. Arm Width Adjustment. C. Arm Depth Adjustment. D. Arm Height Adjustment. ${f E}_{f s}$ New synchro knee-tilter mechanism is easier to operate. ${f F}_{f s}$ Lumbar adjustment on upholstered models. G. Lumbar adjustment on mesh back models.









Aspen

Aspen's unique form-fitting back profile is the result of years of extensive design and testing to determine the optimum support for the widest possible range of users and body types.

Ergonomic Features: A, B, C, D, E, F, G, H, M, N, S



INstock Aspen Models



2851-3

tock 3 DAY

2851-3 High Back Multi-Tilter with Height Adjustable Arms (AS) - Fabric - Shown in Jenny, Charcoal (JN11) 25W x 24D x 41H Price As Stocked \$878



INjoto als

INstock 3DA

2852-3 Medium Back Multi-Tilter with Height Adjustable Arms (AS) - Fabric - Shown in Jenny, Charcoal (JN11) 25W x 24D x 37H Price As Stocked \$853

2852LM-3 Medium Back Multi-Tilter with Height Adjustable Arms (AS) - Leather/Mock - Not shown Starting at\$1134

Additional Aspen Models (normal lead time applies)



2850-3 Executive Back Multi-Tilter with aluminum base Starting At \$1116



2850-3 Executive Back Multi-Tilter with black base Starting At \$983




2858-6 Medium Back Drafting Chair Starting At \$853



2852-6SC Medium Back Conference Chair Starting At \$783

Features:



A. Arms feature a sliding armcap to provide support for all body sizes and proportions. B. Height adjustable spring balanced arms feature a generously proportioned and comfortable urethane armcap. C. Width adjustable arms adjust in and out to accommodate a wide range of users and working styles. D. Back height adjustment enables the user to position the lumbar support to their personal preference. E. A height adjustable headrest is standard on the Executive Back models. E. Optional Polished Aluminum Base and Chrome Arm Stem (B5).

INstock Fabric - Aspen



JINII

Jenny - Charcoal [JN11]

ObusForme

4430 & 4432 Ergonomic Features: A, B, C, D, E, F, G, H, M, N, Q, S 4470 Ergonomic Features: A, B, C, D, G, H, J, M, N, Q



4430 High Back Multi-Tilter with headrest and adjustable arms (G3) Shown in Crescent, Lemon (704) 23.5W x 23.5D x 53.5H Starting At......\$1166



Ergonomics is the study that addresses the interaction between humans and their activities. ObusForme is an example of successful ergonomics, providing exceptional chiropractic support in the workplace.



Features:



A. OJ (WA) Arm. **B.** TD (WA) Arm. **C.** Seat Slider - Multi-depth mechanism (seat slider) is standard on multi-tilter models. **D.** Vari-Width (WA) Arms - Standard with height and height/ tilt adjustable arms. Slide in and out, adding up to 2" of extra room on each side and lock at the most comfortable position.

ObusForme Comfort

Ergonomic Features: A, B, C, E, F, H, M, N, S



1240-3 High Back Multi-Tilter - Fabric Shown in Momentum, Tek Echo (T103) 26W x 25D x 48H Starting At \$936

1240LM-3 High Back Multi-Tilter Leather/Mock - Not shown Starting At \$1184



1241-2 Medium Back Knee-Tilter Fabric - Shown in Momentum,
Tek Echo (T103)
26W x 25D x 44.5H

Starting At ...

1241LM-2 Medium Back Multi-Tilter Leather/Mock - Not shown Starting At.....\$1157 A unique inner support system helps reduce back strain by guiding your back into a correct healthy posture. The backrest continuously supports the natural lazy "S" curve of your spine.



TS1241-3

TS1241LM-3 Medium Back Heavy Duty Multi-Tilter - Leather/Mock - Not shown Starting At\$1168

Features:



A. Width adjustable arms can accommodate a wide range of users and working styles.

B. Slide armcap forward or backward to desired position. Armcap rotates 30° to provide more effective support for keyboarding.

C. Arms are height adjustable for effective arm support. D. A sliding seat depth adjustment is featured on Knee-Tilters and Multi-Tilters.

ObusForme Executive

Ergonomic Features: A, B, C, D, J, M, N



Executive High Back Knee-Tilter
Shown in Leather/Mock Leather, Black
(450/550)
26W x 26D x 52H
Fabric Starting At \$1911
Leather Starting At \$2309



ObusForme Executive features the same design technology of the successful ObusForme series, while offering leather upholstery in two distinctive stitch patterns.



Executive High Back Knee-Tilter with adjustable head pillow and optional aluminum base (B2) - Shown in Leather/Mock Leather, Black (450/550) 26W x 27D x 52H Fabric Starting At \$2066 Leather Starting At \$2614

Features:







A. Optional Aluminum polished base with protective end caps adds an elegant distinction to your seating. B. Optional "95" Boomerang shaped arm is a height adjustable arm featuring soft touch, durable self-skinned urethane armcaps. C. Headrest on model 4640 provides extra neck support that can be positioned for the individual user. D. The shrouded mechanism, fully upholstered back and self-skinned urethane back upright add character and style.

Obus UltraForme

Ergonomic Features: A, B, C, D, E, F, G, H, M, N, Q, S



5440-3 High Back Multi-Tilter with height/width adjustable arms (G1) - Fabric - Shown in Identity, Poppy (IDOS) 25.5W x 26D x 50.5H

\$1290


Starting At..



5441-3 Medium Back Multi-Tilter with height/width adjustable arms (G1) - Fabric - Shown in Identity, Poppy (IDOS) 25.5W x 26D x 44.5H Starting At \$1208

A Synchronized Glider mechanism incorporates the benefits of many chair features into one. Feet can stay flat on the floor while tilting, which relieves pressure under the thighs and encourages good blood flow.

Features:



A. Back Angle Adjustment **B.** Tîlt-Lock Control **C.** Seat Depth Adjustment **D.** Back Height Adjustment **E.** Multi-Tîlt Control **F.** Arm Width Adjustment **G.** Armcap Depth Adjustment **H.** Height Adjustable Arms (G1)





Azeo

2050-3 & 2051-3 Ergonomic Features: A, B, C, E, F, H, M, N, S 2050-4 & 2051-4 Ergonomic Features: A, B, C, E, H, M, N, S





Shown in Pebbles, Stone (PB04) 26W x 24.5D x 45H Starting At \$808				
2050L-3 High Back Multi-Tilter - Leather - Not shown Starting At				
2051-3 Low Back Multi-Tilter - Fabric				

2050-3 High Back Multi-Tilter - Fabric

26W x 24.5D x 37.5H Starting At \$725	
2051L-3 Low Back Multi-Tilter - Leather Not shown	

Not choum

Starting At.. \$926 2050-4 High Back Tilter - Fabric Shown in Pebbles, Stone (PBO4) 26W x 24.5D x 45H Starting At..

2050L-4 High Back Tilter - Leather Starting At.

2051-4 Low Back Tilter - Fabric Not shown 26W x 24.5D x 37.5H Starting At. \$632

2051L-4 Low Back Tilter - Leather Starting At

Azeo provides adjustable and flexible "active" lumbar support. It can be adjusted to provide a varied intensity of lumbar support and will flex in response to the user's body movements and requirements. Designed by Zooey Chu.

Features:









A. Extended Backrest: Provides additional neck and shoulder support (available on certain models). B. Lumbar Support: Flexes with the user's body movement, conforming to body shape. Lumbar tension is adjustable. C. Height Adjustable Arms: Adjust up to 4" to help alleviate arm and wrist discomfort. **D.** Molded Base: Provides exceptional strength and stability. Carpet casters are standard. Hard surface casters and glides are optional.

Azeo GT

Coordinate your office: Charcoal and Tungsten finishes match Global's table legs, filing and panel frame finishes. Add \$264 to each Azeo model.



Charcoal (CGR)







24 Hour Seating



Global offers multiple intensive-use / heavy-duty seating series. Saxon, Dexter/Dexter Plus and Stamina + are rated for 24/7 and 350 lb loads. The Robust series is rated for 24/7 and 500 lb loads.



Saxon High Back Heavy Duty Titler - Fabric Shown in Terranova, Bluebird (TE52/BR52) 27.5W x 25D x 39.5H Starting At..



Dexter Plus High Back Synchro-Tilter Shown in Silhouette, Sapphire (SL36) 26W x 24D x 43.5H \$1566 Starting At..



Stamina + High Back Heavy Duty Posture Task with Height Adjustable Arms (TD) Shown in Pebbles, Asphalt (PB09) 26W x 25D x 44H Starting At \$1482



Robust Medium Back Heavy Duty Multi-Tilter - Shown in Silhouette Indigo (SL22) 29W x 26.5D x 42.5H Fabric Starting At Leather/Mock Starting At \$1595

Mallorca

Mallorca features thickly padded seat upholstery and a pronounced, built-in lumbar support for extra lower back support.

Ergonomic Features: A, B, C, D, E, F, G, H, M, N, Q, S



INstock Mallorca Models



2780-3

High Back Multi-Tilter with Height Adjustable Arms (3P) - Shown in Pebbles, Asphalt (PB09) 25W x 26D x 41.5h Price As Stocked



Medium Back Multi-Tilter with Height Adjustable Arms (3P) - Shown in Pebbles, Asphalt (PB09) 25W x 26D x 37.5H Price As Stocked.

Features:









A. Multi-depth mechanism (MD) standard on select models. B. Vari-width arms (WA). C. Height adjustable urethane waterfall edge arms (3P). D. Contoured and tapered back.

Additional Mallorca Models (normal lead time applies)



2780-2 High Back Starting At \$932



2780-4 High Back Starting At \$742



2781-4 Medium Back Starting At \$689



2786-4 High Back Heavy Duty Tilter Starting At \$766



2788-6 Low Back Drafting Task Chair Starting At \$842

INstock Fabric - Mallorca



Pebbles - Asphalt [PB09]

Malaga

Malaga is the ideal seating choice for office environments where one chair series must accommodate a broad range of work activities. With 22 models to select from, Malaga is a proven best seller.

Ergonomic Features: A, B, C, D, E, F, G, H, M, N, Q, S



INstock Malaga Models




3140-3



3141-3

Instock
Low Back Multi-Tilter with height adjustable arms (TD) - Shown in Sprinkle, Black (S110)
26W x 24D x 37H
Price As Stocked. \$848

Features:



A. Upholstered Back - Standard. B. Optional Polypropylene back shroud (PSB) - No additional charge. C. Standard Urethane Arms (TD) - Black urethane, adjustable height, teardrop arms. D. Adjustable Seat Depth (MD) - Standard on all multi-tilter models to allow seat to move forward and backward 2". E. Ratchet Back - Ratchet back provides a smooth 2.5" height adjustment to effortless adjustability on most models. F. Synchro-Tilt (on some models) - Back and seat move in a two-to-one ratio. Can be locked with tilt lock control. Tilt tension control.



3140-3 shown in Sprinkle, Graphite (S111)



3141-3 shown in Sprinkle, Graphite

INstock Fabrics - Malaga





Sprinkle - Black [S110], Graphite [S111].



Additional Malaga Models (normal lead time applies)



3141-4





3148-6

3149-6 Drafting Chair - Armless - Not shown 20W x 27D x 46H Starting At.....**\$796**



3142 Armchair - Shown in Drama, Grey (D801) 26W x 26D x 37H Starting At.....**\$722**

3143 Side Chair - Armless - Not shown 20W x 26D x 37H Starting At......**\$578**

Granada

Granada is designed with contoured seats and front waterfall edges. Features include lumbar back height and an infinite back angle adjustment. Granada offers 16 optional arms, many of which are adjustable in height, width or angle.

Ergonomic Features: A, B, C, D, E, F, G, H, M, N, Q, S



INstock Granada Models



Low Back Multi-Tilter with height adjustable "T" arms (3N) - Shown in Sprinkle, Cabernet (S101) 26W x 22.5D x 40H Price As Stocked . \$660



High Back Multi-Tilter with height adjustable "T" arms (3N) - Shown in Sprinkle, Cabernet (S101) 26W x 23D x 43H \$741 Price As Stocked

Features:









A. Seat Slider (MD) - Adjustable seat depth is standard on multi-tilter models allowing the users to change the seat depth to accommodate the length of their thighs. **B.** Height Adjustable Arms - Standard on all Granada chairs with "T" arms (3N). **C.** Contoured Seat - All Granada models feature contoured seats with waterfall edges. **D.** Ratchet Back Adjustment - Several models feature the added ease of a ratchet back height adjustment.

INstock Fabrics - Granada









Sprinkle - Cabernet [S101], Sapphire [S106], Black [S110], Graphite [S111].



Sprinkle, Sapphire (S106)





3212 shown in Sprinkle, Graphite (S111)



3217 shown in Sprinkle, Sapphire (S106)



Sprinkle, Black (S110)



3217 shown in Sprinkle, Graphite (S111)

Granada Deluxe

The popular features of Granada combined with a more contoured shape, slightly larger seat and back, heavily padded cushions and a modern arm pad design.

1170-2, 1170LM-2, 1171-2 & 1171LM-2 Ergonomic Features: A, C, E, H, M, N, S 1170-3, 1170LM-3, 1171-3 & 1171LM-3 Ergonomic Features: A, B, C, E, F, H, M, N, S





1170LM-2 High Back Synchro Knee-Tilter - Leather/Mock - Shown in Leather/Mock Leather, Black (450/550) 26W x 23.5D x 45.5H

Price Starting At.....

1170-2 High Back Synchro Knee-Tilter - Fabric - Not shown Price Starting At......\$879

TS1170-3 High Back Heavy Duty Multi-Tilter - Fabric - Not shown 26W x 23.5D x 45H Price Starting At.....\$891

TS1170LM-3 High Back Heavy Duty Multi-Tilter - Leather/Mock - Not



3 DAY

1171-3 Medium Back Multi-Tilter Fabric - Shown in Momentum Mime, Azure (MI74) 26W x 23.5D x 42H

1171LM-3 Medium Back Multi-Tilter Leather/Mock - Not shown Price Starting At......\$880

TS1171-3 Medium Back Heavy Duty Multi-Tilter - Fabric - Not shown 26W x 23.5D x 41H Price Starting At......\$810

Features:



A. Width adjustable "T" arms with soft touch self-skinned urethane armcap (3B).
 B. Height adjustable "T" arms are standard on task seating for effective arm support.
 C. Height adjustable back/lumbar support.
 D. Adjustable seat depth is standard on multi-tilter models and optional on knee-tilters.
 E. All Granada Deluxe models feature contoured seats with waterfall edges.
 F. Schukra lumbar support is adjustable in and out horizontally to suit users needs and comfort requirements.
 G. Leather and Vinyl models feature additional stitch details.
 H. Optional Polished Aluminum (ALU) base with Black end guards.

Truform & Truform TS

Truform is available with a wide range of mechanisms including: synchro-tilters, knee-tilters, multi-tilters, tilters, operators and task chairs, plus drafting stools (with task mechanisms) and multi-tilters for heavy duty applications (TS models).

Truform Ergonomic Features: A, B, C, D, F, G, H, M, N, Q, S Truform TS Ergonomic Features: A, B, C, J, M, N



INstock Truform Models



High Back Multi-Tilter with SC arm and B5 Black base - Shown in

\$621 Price As Stocked



Medium Back Multi-Tilter with SC arm and B5 Black base - Shown in \$595 Price As Stocked

INstock Truform TS Models



TS5450-3

High Back Multi-Tilter with SC arm and B5 Black base - Heavy Duty Shown in Jenny, Ebony (JN02) 26W x 25D x 42H Price As Stocked



TS5451-3

Medium Back Multi-Tilter with SC arm and B5 Black base - Heavy Duty Shown in Jenny, Ebony (JN02) 26W x 25D x 38.5H \$702 Price As Stocked.



Jenny, Slate (JN03)



Jenny, Slate (JN03)



Jenny, Slate (JN03)



Jenny, Slate (JN03)







Jenny - Ebony [JN02], Slate [JN03]



Additional Truform Models (normal lead time applies)



Medium Back Drafting Stool with SC arm and B5 Base - Shown in Jenny, Ebony (JN02) 20W x 25D x 47H

\$864 Price As Stocked



Medium Back Task - Armless with B5



Features:



A. Ratchet back - Allows the seat back height and lumbar support to be effortlessly adjusted. Standard on all models except those with task mechanisms. **B.** Side activated seat sliders - A convenient side lever configures the seat depth to suit the length of your legs.

C. Height adjustable arms - Arms can be raised or lowered at the touch of a button. Additional arm options are available. Please consult the Global List Price Book. D. Width adjustable arms - WA arm width adjustment provides up to 2" of arm width adjustment on each side of seat.



S5458-6 shown in Jenny, Slate (JN03)

Goal

Goal is ergonomically and economically engineered for maximum comfort with multiple features typically found on more expensive seating.

2237-3 Ergonomic Features: A, B, C, D, F, G, H, N, S 2237-5 Ergonomic Features: C, D, F, G, H, N 2237-6 & 2239-6 Ergonomic Features: C, D, E, H, N 2236-6 Ergonomic Features: C, D, E, N



INstock Goal Models







Features:





A. Standard Height Adjustable Arms (3N) - Urethane, height adjustable curved arms. **B.** Width Adjustable Arms (WA) - Width adjustable arm option for an extra 4" overall



Pebbles, Stone



Pebbles, Ocean



2237-3 shown in Pebbles, Asphalt



2237-5 shown in Pebbles, Stone



Pebbles, Ocean



Pebbles, Asphalt

INstock Fabrics - Goal









Pebbles - Stone [PB04], Rhapsody [PB07], Ocean [PB08], Asphalt [PB09].

INstock Goal Models



INstock Low Back Task - Armless - Shown in Pebbles, Rhapsody (PB07) 20.5W x 24.5D x 39H \$247 Price As Stocked ..

INstock Low Back Task with height adjustable "T" arms (3N) - Shown in Pebbles, Rhapsody (PB07) 25W x 24.5D x 39H Price As Stocked \$321



INstock Low Back Task Drafting - Armless Shown in Pebbles, Rhapsody (PB07) 20.5W x 24.5D x 48H \$367 Price As Stocked.



Additional Goal Models (normal lead time applies)

Low Back Task Drafting - Shown in Crescent, Ruby (709) 25W x 24.5D x 48H \$419 Starting At..



Low Back Tilter - Shown in Crescent, Ruby (709) 25W x 25D x 36.5H \$424 Starting At..



2239-6 shown in Pebbles, Stone Pebbles, Ocean



shown in Pebbles, Asphalt Pebbles, Stone







2236-6 shown in 2236-6 shown in Pebbles, Stone Pebbles, Ocean



Pebbles, Asphalt

Graham

Ergonomic Features: A, B, C, D, G, H, M, N, S

Graham features a multi-curved back with an impact resistant outer back shell.


INstock

Low Back Ergo-Tilter with height adjustable "T" arms (3N) - Shown in Pebbles, Rhapsody (PB07) 25W x 26D x 37.5H Price As Stocked



3144 shown in 3144 shown in Pebbles, Stone Pebbles, Asphalt

Features:



A. Graham features an impact resistant outer back shell in Black. B. (3N) height adjustable curved T-arm is standard.

INstock Fabrics - Graham







Pebbles - Stone [PB04], Rhapsody [PB07], Asphalt [PB09].

Drafting Stool Kits



Stool Kit with 6" extension tube Kit contains Black four-spoked footrest with chrome outer ring, extension tube and Black 26.5" chair base. Casters not included.



INstock Stool Kit with 10" gas cylinder

Kit contains Black four-spoked footrest with chrome outer ring, 10" pneumatic gas cylinder and Black 26.5" chair base. Casters not

Citi



The broad appeal of the Citi series rests with its contemporary style and scale, unlimited flexibility and great value. Choose from individual models, modular components and tables, and then further customize in fabric, vinyl or leather.



INstock Citi Models



INstock Leather/finish - Citi





Leather - Black (450/550) Tungsten (TUN) Legs





End Table with Laminate Top Shown in Black Laminate 20W x 24D x 20H



Three Seat Sofa - Shown in Leather/Mock Leather, Black (450/550) 72W x 31D x 30H





Citi Modular (normal lead time applies)











7887 Coffee Table with Laminate **Top -** Not shown 20W x 40D x 15H Starting At..... .\$529







7891L-RC Three Seat Sofa with Left



7891R Three Seat Sofa with Right Arm - Left Side Open - Shown in Leather/Mock Leather (450/550) 70W x 31D x 30.75H Starting At\$1753

Orion

The clean, transitional Orion lounge collection provides a touch of sophistication with wood veneer arm caps and matching legs.



8481 Lounge Chair - Wood Armcaps Shown in Allante Vinyl, Beach Wood (A23E) with Walnut armcaps and legs 29W x 31D x 34.5H

Fabric Starting At Leather Starting At... \$1030 \$1945

8481U Lounge Chair - Upholstered Armcaps - Not shown 29W x 31D x 34.5H Fabric Starting At...... Leather Starting At..... \$1030



8482 Two-Seat Sofa - Wood Armcaps Shown in Allante Vinyl, Beach Wood (A23E) with Walnut armcaps and legs

50W x 31D x 34.5H Fabric Starting At Leather Starting At... \$1348

8482U Two-Seat Sofa - Upholstered Armcaps - Not shown 50W x 31D x 34.5H Fabric Starting At ... Leather Starting At. \$1348

8483 Three-Seat Sofa - Wood Armcaps Not shown 71W x 31D x 34.5H

\$1704

\$4162

8483U Three-Seat Sofa Upholstered Armcaps - Not shown 71W x 31D x 34.5H

Fabric Starting At

Leather Starting At.

Fabric Starting At ..

Leather Starting At.

Features:







 ${f A.}$ Optional tablet arm is available in all standard Global laminates. Please specify L-TBL or R-TBL and add \$246. B. Optional upholstered arm models available. G. Optional casters available.

Sirena

Fixed cushions and a webbed suspension provide extra support and durability. An attractive black foot provides added stability and a slightly elevated look. Available in leather or leather/mock leather combination or fabric. Classic styling scaled for today's office environment. Customize with optional two-toned upholstery, swivel tablets or casters.



3371 Lounge Chair - Fabric - Shown in Cumulus, Sepia (CU81) 30.5W x 29.5D x 28.5H

\$1064 3371LM Lounge Chair - Leather - Not shown

3371I.F

3371LF Lounge Chair Leather/Fabric Shown in Cumulus, Sepia (CU81) and Leather, Graphite (577) 30.5W x 29.5D x 28.5H Leather/Fabric Starting At...... \$1396

3371CLF Lounge Chair Leather/Fabric with Casters - Not shown 30.5W x 29.5D x 28.5H Leather/Fabric Starting At...... \$1481



3371I.FRTM

3371LFRTM Right Tablet Chair Leather/Fabric with MDF Tablet - Shown in Curnulus, Sepia (CU81) and Leather, Graphite (577) with White MDF Tablet 32.5W x 29.5D x 28.5H Leather/Fabric Starting At..... \$2094

3371CLFRTM Lounge Chair Leather/Fabric with MDF Tablet and Casters - Not shown 32.5W x 29.5D x 28.5H Leather/Fabric Starting At \$2186

Features:





A. Optional tablet arm is available in all standard Global laminates and are also offered in several MDF colors. Please specify. B. Optional Two-Toned (Leather/Fabric) combination is available. Please specify at time of ordering.

Prairie

Prairie is proportioned to work well where space is limited, with transitional styling ideal for reception or lounge seating areas.



3481 Lounge Chair - Fabric - Shown in Imprint, Celery (IM78) with Walnut (TWM) legs 32W x 29D x 30.5H

\$1309

3481LM Lounge Chair - Leather - Not shown Starting At.



3482 Two Seat Sofa - Fabric - Shown in Imprint. Celery (IM78) with Walnut (TWM) legs 52.5W x 29D x 30.5H Starting At..

3482LM Two Seat Sofa - Leather - Not shown Starting At...



3483 Three Seat Sofa - Fabric - Shown in Imprint, Celery (IM78) with Walnut (TWM) legs 75.5W x 29D x 31H \$2337 Starting At...

3483LM Three Seat Sofa - Leather - Not shown Starting At.

Lux

Starting At...

The Lux series combines traditional elegance with contemporary proportions. Lux complements a broad range of commercial and business environments including corporate offices, reception areas and hospitality applications.



Lounge Chair - Shown in Momentum Ace, Dark (AC76) with Walnut (TWM) legs. 34W x 33D x 33H Fabric Starting At Leather Starting At

LX6033S

Two Seat Sofa - Shown in Momentum Ace, Dark (AC76) with Walnut (TWM) legs. $60W \times 33D \times 33H$ Fabric Starting At Leather Starting At \$1829 \$4293



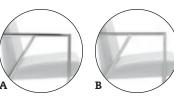
Three Seat Sofa - Shown in Momentum Ace, Dark (AC76) with Walnut (TWM) legs. 80W x 33D x 33H Fabric Starting At Leather Starting At...... \$2633 \$5784

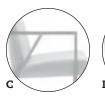
ML is a contemporary interpretation of classic minimalist styling and is well suited to reception areas, modern offices and hospitality applications.













A. Chrome (CH). B. Brushed Chrome (BRC). C. Tungsten (TUN). D. Black (BK).

ML2630 Lounge Chair - Shown in Allante Vinyl, White (A48E) 26W x 30D x 34H Fabric Starting At ... Leather Starting At. \$1269 \$1873

ML2326 Dining Chair - Not shown Fabric Starting At Leather Starting At. \$1320

ML2121 Ottoman - Not shown \$720 Fabric Starting At Leather Starting At.. \$973

ML1717 Bar Stool - Not shown

17W x 17D x 33H Fabric Starting At \$1068 Leather Starting At. \$1230

ML6634 Two Seat Sofa - Shown

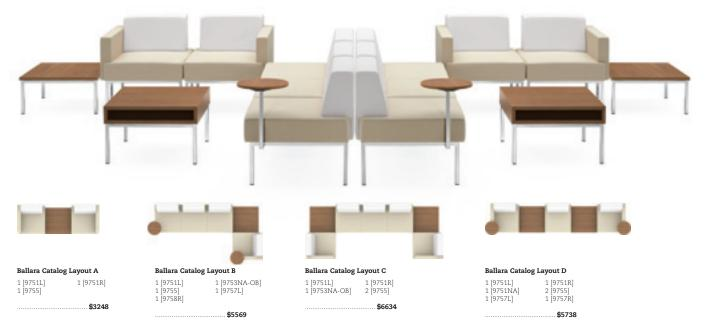
ML6634

in Allante Vinyl, White (A48E) and Momentum Veer, Black (YA80) 66W x 34D x 32H Fabric Starting At Leather Starting At... \$2591 \$4446

ML8634 Three Seat Sofa - Not shown 86W x 34D x 32H Fabric Starting At Leather Starting At. \$5964

Ballara


Layout shown in shown in Momentum Ace Bisque (AC71)/ Ultraleather Ermine (UL27) with Chrome (CH) frame. Wood laminate shown in Winter Cherry (WCR). Ballara is a collection of single and modular seating units that incorporate lounge, table and tablet, and power components. Ballara units can gang together to incorporate an infinite number of lounge seating scenarios.



Wind

The simple geometry and slim proportions of the Wind series creates a relaxed and open atmosphere even when space is at a premium.





Caprice

Caprice is an all-purpose, light scale guest chair available with various leg configurations. Molded black armcaps enhance the comfort and durability of the chair.



3365 Armchair - Fabric - Shown in Victor Willows, Catkin 25W x 24D x 31.5H Starting At.. . \$545

3365LM Armchair - Leather/Mock Not shown Starting At.

3365C Armchair with Casters - Fabric Not shown 25W x 23.5D x 32.5H Starting At. \$635

3365CLM Armchair with Casters Leather/Mock - Not shown Starting At.....



3364 Armchair with Sled Base - Fabric Shown in Victor Willows, Catkin 25W x 24D x 31.5H Starting At..

3364LM Armchair with Sled Base Leather/Mock - Not shown Starting At.....




3369 Armchair Barstool - Fabric Shown in Victor Willows, Catkin 25W x 26.5D x 45.5H Starting At...

3369LM Armchair Barstool - Leather/ Mock - Not shown List Price Starting At .

3370 Armchair Counter Height Stool Fabric - Not shown 25W x 26.5D x 38H List Price Starting At

3370LM Armchair Counter Height Stool Leather/Mock - Not shown List Price Starting At ...

Features:



A. Durable Polypropylene Armcaps. B. Finished Seat Bottom. C. Casters available on 4-legged models. D. Finished Seat Back.

Rest

Ergonomic Features: M. N



Armchair with Cantilever base Shown in Oxygen, Nutmeg (OX08) 24W x 23D x 33.75H

Fabric Starting At Leather Starting At....

2604 Armchair with four legged base Shown in Oxygen, Nutmeg (OX08) 24W x 23D x 33.75H Fabric Starting At Leather Starting At ...

2604C Armchair with four legged base with casters - Not shown 24W x 23D x 33.75H Fabric Starting At

A complement to the Ride ergonomic series, Rest features a polypropylene detailed back design with upholstered seat accented with Black suede side panels.



Stool - Armless Shown in Oxygen, Nutmeg (OX08) 21W x 23D x 45 5H Fabric Starting At ... Leather Starting At.

Features:



A. Upholstered Back Pad (front view). B. Upholstered Back Pad (back view). **C.** Casters - Available on all 4-legged Rest models (2604C or 2614C). **D.** Black suide side panels.

Leather Starting At.

Marche

Marche is multi-use seating utilizing wood and metal design accents. Wood backs are available closed, open or upholstered. Metal legs are standard in black and are available in optional chrome, brushed chrome or tungsten finishes. Three complementary bar stools complete the series.



Side Chair with closed wood back and upholstered seat - Shown in Walnut (TWM) and Designtex Valet, Café Olé 20W x 21D x 31.5H Fabric Starting At Leather Starting At... \$758 \$959



Side Chair with open wood back and upholstered seat - Shown in Walnut (TWM) and Designtex Valet, Café Olé 20W x 21D x 31.5H Fabric Starting At Leather Starting At... \$758 \$959



Side Chair with closed wood back and upholstered seat and back - Shown in Walnut (TWM) and Designtex Valet, Café Olé 20W x 21D x 31.5H Fabric Starting At .. \$766 Leather Starting At. \$1075



8624S Bar Stool with closed wood back and upholstered seat - Shown in Walnut (TWM) and Designtex Valet, Café Olé 21.5W x 21D x 43H Fabric Starting At .. \$987 Leather Starting At.

8621S Bar Stool with open wood back and upholstered seat - Not shown 21.5W x 21D x 43H Fabric Starting At ... \$987 Leather Starting At... \$1200

Zooey

The Zooey chair is a contemporary side chair available in an array of mesh back color options. Metal frame is standard with black finish, but available with optional tungsten or chrome legs. Designed by Zooey Chu.



Side Chair with mesh back - Shown in Coal Black mesh (ZM69) 23W x 24D x 36.5H Fabric Starting At ..





ZM10





Desert Sand

7M16

Tidal Wave









ZM12 Orange Sunset

ZM13 ZM14

Chocolate Fountain Arctic Blue

7M17 Ivy Moss

ZM18

Red Rose



Seating | 89

Islands

Ergonomic Features: M, N

Islands seating highlights clean lines with the warmth of natural wood trim. Choose from two back styles (upholstered back pad or partially open wood back) and eleven wood finishes.



Armchair with solid wood frame and wood back - Shown in Sprinkle, Black (S110) and Cherry (ACM) finish 24.5W x 23.5D x 32H Starting At......\$575

Diplomat

2106 & 2107 Ergonomic Features: A, B, C, M, N, S 2105 & 2108 Ergonomic Features: M, N A sculpted back with sweeping wood arms and metal frame provides clean styling for every area of the office environment.



2108 Armless Side Chair - Not shown 21.5W x 22D x 33H Starting At......**\$343**







Features:





A. Model 2105 features arms in a warm wood finish. Available in all standard Global wood finishes. B. An optional Tungsten (TUN) frame is available.

Avenue

Ergonomic Features: M, N

Elegantly curved arms and legs. Picture frame back style. Webbed seat for additional comfort.



Armchair - Shown in Shard, Carbon (SH18) and Mahogany Finish (TMM) 22W x 24.5D x 34H \$1183 Fabric Starting At .. Leather Starting At.

Armchair - Shown in Drama, Beige (D807) and Honey Finish (AHM) 22W x 24.5D x 34H Fabric Starting At .. \$1183 Leather Starting At.

Savoir

Ergonomic Features: M, N

Wood guest seating with the comfort of an upholstered back or the elegance of a carved wood back panel.





Armchair with upholstered back Shown in Drama, Beige (D807) and Honey Finish (AHM) 24W x 24.5D x 35.5H

Fabric Starting At Leather Starting At ... \$911

Armchair with fan back - Shown in Drama, Beige (D807) and Honey Finish (AHM) 24W x 24.5D x 35.5H Fabric Starting At Leather Starting At ... \$911

Twilight

Ergonomic Features: M, N

Flared back design is available in wood or with an upholstered cushion, with or without arms.



2194 Armchair with Upholstered Back Shown in Crescent, Lemon (704) with

Black Frame (BK) 23.5W x 22D x 35H Fabric Starting At ... Leather/Mock Starting At

2194C Armchair with Upholstered Back

and Casters - Not show 23.5W x 22D x 35H Fabric Starting At Leather/Mock Starting At



20W x 22D x 35H Fabric Starting At Leather/Mock Starting At

2195C Armless Chair with $\textbf{Upholstered Back and Casters} \textbf{-} \operatorname{Not}$ shown 22W x 22D x 35H

Fabric Starting At \$411 Leather/Mock Starting At \$541

2195 Armless Chair with Upholstered Back - Shown in Crescent, Cocoa (700) with Black Frame (BK)

2198 Armchair with Wood Veneer Back Shown in Cumulus, Coffee (CU84) and Fruitwood Finish (TFM) with Black

Frame (BK) 23.5W x 22D x 35H Fabric Starting At Leather/Mock Starting At ..


2198C Armchair with Wood Veneer Back and Casters - Not shown 23 5W x 22D x 35H



2196 Armchair Bar Stool Shown in Crescent, Cocoa (700) with

Black Frame (BK) 23W x 22D x 45H Fabric Starting At Leather/Mock Starting At \$725

2197 Armless Bar Stool - Not shown 20W x 22D x 45H Fabric Starting At Leather/Mock Starting At \$666



A. An optional Tungsten (TUN) frame finish is available. B. Caster models available except on stool height varieties.

Duet

Duet features a ½ inch diameter, chrome plated, solid steel frame that incorporates a built-in wall saver feature. Duet models 6621 and 6621G can be stacked and stored up to 40 high on an optional mobile dolly. Designed by Zooey Chu.



INstock Duet Models



5620

INstock 3 DAY
Armchair with polypropylene seat



6621 (back

Armless Chair with polypropylene seat and back - Shown in Asphalt




INstock

Dolly - shown with 6621 stacked 26.5W x 40D x 19H

Price As Stocked\$473

Features:



A. Upholstered seat (shown above) and upholstered seat and back models are also available. **B.** Optional writing tablet flips up to allow easy entry. Offered in Black phenolic material. **C.** Two types of racks are available: book rack and backpack rack. **D.** Integrated ganging available for selected armless chairs. **E.** Ganging bracket set for use with all armless chairs with non-integrated ganging feature. Consists of two same size brackets that snap on the front and rear of the sled base. **F.** Wall saver leg design.

INstock Finishes - Duet





Polypropylene - Asphalt Night (BLK), Platinum (PLT)

Select armless models feature a patented interlocking feature that allows the chairs to be neatly locked together in rows. 6624 Dolly (shown below and bottom left) allows select models to stack up to 40 high.



Shown left to right: 6621 in Platinum (PLT) stacked on 6624 Dolly, 6621G in Platinum (PLT).

Additional Duet Models normal lead time applies



6627 Armchair with upholstered seat and back - Shown in Ivory Clouds (IVC) with Oxygen, Lime (OXO2) 25.5W x 23D x 32.25H
Fabric Starting At \$320
Leather Starting At \$563


6628 Armless Chair with upholstered seat and back - Not shown 20.5W x 23D x 33.25H Sabric Starting At \$260 Leather Starting At \$500







6632 Barstool with Arms and Upholstered Seat - Not shown 25.5W x 23.5D x 43.5H Price Starting At.....**\$45**



Duet is available in a wide range of colors

A. Tiger Orange (TIO). B. Latte Beige (LAB). C. Daffodil Day (DFD).
D. Asphalt Night (BLK). E. Sea Glass (SEG). F. Platinum (PLT). G. Lip Smacker (LPS). H. Caribbean Surf (CRS). I. Ivory Clouds (IVC). J. Coffee Bean (CFB).

Sonic

Sonic is ideal for meeting rooms, office guest seating, food facilities, lecture halls, and just about anywhere. The molded seat and back offer exceptional durability and ease of cleaning, while the breathable mesh back provides additional flexibility and comfort.



INstock Sonic Models



5508

Nstock 3 DAY

6513

INstock 3

Stacking Armchair with polypropylene seat and back - Shown in Black (BK) - with Polished Aluminum Frame (ALU) 23W x 21.5D x 33H Price AS Stocked

Additional Sonic Models

(normal lead time applies)



6514MB

3 DAY

Stacking Armchair with mesh back and upholstered seat - Shown in Black mesh and Identity, Poppy (IDOS) with Black Frame (BK) 23.5W x 21.15D x 32H Starting At. \$316

6558

Sonic and Sonic Beam Shell Colors normal lead time applies









INstock Finish - Sonic



Polypropylene - Black (BK)

Sonic Beam

6500S2 / 6501

6500S2 Two Seat Beam - Black and Chrome Metal Beam 49.5W x 24D x 16H Starting At.....

6501 Armless Seat Unit Polypropylene Seat and Back - Shown in Black (BK) 20.5W x 21.75D x 17H Starting At.. \$251

Sonic beam is available in three lengths to accommodate up to four seating units. Seat and table modules can be placed in any order along the beam.



6500S3 Three Seat Beam - Black and Chrome Metal Beam

74W x 24D x 16H Starting At..

6502 Armless Seat Unit - Upholstered Seat and Polypropylene Back - Shown in Black (BK) and Presidio, Cobalt Blue

20 5W x 21 75D x 17H Starting At...

6507 Table Top for beam Available in Black Only 17.75W x 17.75D x 1H Starting At.....

Sonic Beam Seat and Back Options normal lead time applies







A. Polypropylene seat and back. B. Upholstered seat with polypropylene back. **C.** Upholstered seat and upholstered pad on black polypropylene back.

Zoma

Ergonomic Features: M. N

Contemporary design-sensitive guest seating featuring wide flat, flared arms and elliptical tubular framing. The back of the chair is heavily compound-curved providing comfort and support while in various seating postions. Zoma offers a wall saver frame and stacks up to 5 high on the floor. Designed by Zooey Chu.



3DAY

Armchair - Shown in Silhouette, Claret (SL32) 26.5W x 24D x 32H



3DAY Side Chair - Shown in Silhouette, Claret (SL32) 22W x 24D x 32H Fabric Starting At Leather/Mock Starting At

Features:



A. Easy grip, broad flared arms extend to the front of seat. B. Wall saver leg design.

Ergonomic Features: M, N

Multi-purpose seating with a sculptured look, featuring wide curved arms and a round tubular steel frame. Fourlegged side chairs offer a wall saver frame and stack up to 5 high on the floor. Designed by Zooey Chu.



INstock Sidero Model

Additional Sidero Models (normal lead time applies)



3DAY

6900 Armchair - Shown in Urban, Beach Day (UR15) 25.5W x 24D x 32H Price As Stocked \$360



Side Chair - Shown in Silhouette, Camel (SL26) 21W x 24D x 32H \$325 Starting At ..



6905 Armless Counter Height Stool

6906 Barstool - Not shown 25.5W x 24D x 44.5H
Fabric Starting At
Leather/Mock Starting At







A. Fiberglass reinforced nylon curved arm design. B. Wall saver leg design.



Armless Side Chair with Sled Base

Shown in Urban, White Sand (UR19) $21W \times 24D \times 32H$

6903



Urban - Beach Day [UR15], Granite Rock [UR20]



Comet

Comet is a classic metal, general use reception/ meeting chair. Its powder coat epoxy finished tubular frame and padded seat cushions combine comfort with long lasting durability.



INstock Comet Models





Additional Comet Models (normal lead time applies)







Sprinkle - Black [S110], Graphite [S111]



Sprinkle, Graphite (S111)



Sprinkle, Graphite (S111)





Textiles and Finishes



Care & Cleaning

Fabrics: To extend the life of your seating upholstered in fabric, regularly dust the chair to prevent airborne particles from penetrating the fabric surface. For light soiling, use a damp cloth and blot the spot with very slight pressure, taking care never to soak the fabric. Dry with a clean cloth by blotting - never rub the fabric. More intense stains can be treated the same way but with a mild detergent. Always the same way, but with a mild detergent. Always test fabric first in an unseen area before using any cleaning method.

Leather: For regular cleaning, simply use a soft damp cloth, taking care not to soak the leather. For more thorough cleaning treatment, soak a soft cloth in mild soap solution and wipe surface in a light circular motion. Repeat with clean water. Allow to dry and polish with a soft dry cloth. Do not use detergents, aerosol sprays or other polishes.

Wood Seating & Desk Finishes: Follow the direction of the grain, wipe with a soft damp cloth, then a dry one. For heavier soils, try a mild soap solution, then repeat the above steps.

Laminate & Painted Metal Finishes: Using a soft cloth, simply wipe the surface with a mild soap solution or glass cleaner. Always use a dry cloth and circular motion to prevent streaks.

Leather - Grade 10

Contents: 100% Leather

Leather/Mock Leather - Grade 7

Contents: 100% Leather/100% Polyvinyl Chloride



450/550 Black - shown **459/559** Chamois **470/570** Surf **471/571** Latte

472/572 Melon **473/573** Delta **474/574** Bronze **475/575** Rouge **476/576** Jade

477/577 Graphite 478/578 Chaps 479/579 Cabernet 491/591 Alpine

Contract Leather - Grade 12



D530 Havana - shown D531 Dark Brown

D531 Dark Brow D532 Sage D533 Taupe D534 Black D535 Mustard D536 Stone

D537 Dark Green D538 Burgundy

D539 Blue D540 Chestnut D541 Charcoal

Leatherite Vinyl - Grade 1

Contents: 100% Polyvinyl Chloride, 100% Polyester Backing



66 Light Grey - shown 67 Charcoal Grey

68 Dark Orange 70 Black

70 Black 79 Chocolate 80 Soft Yellow 81 Bright Red 82 Pure White 83 Off White

84 Beige 85 Wheat 86 Golden Tan 87 Sage

88 Dark Green 89 Hunter

90 Purple 91 Purple Grey

92 Rose 93 Harbor Blue

94 Grey Blue

95 Royal 96 Midnight Blue

97 Cranberry 98 Dark Burgundy 99 Harvest

100 Cognac

Drama - Grade 3 Contents: 65% Olefin, 35% Polyester



D801 Grey - shown **D802** Dusk

D803 Navy Blue D804 Black D805 Burgundy

D806 Sage D807 Beige D808 Denim Blue D809 Wheat

D810 Tan

Jenny - Grade 3 Contents: 100% Polyester



JN01 Midnight - shown JN02 Ebony JN03 Slate JN04 Russet

JN05 Canyon

JN07 Vermillion

JN08 Admiral JN09 Spruce JN11 Charcoal

Pebbles - Grade 3

Contents: 100% Polypropylene



PB01 Clay - shown **PB02** Fawn **PB03** Sea Side

PB04 Stone PB05 Marine

PB06 Atrium PB07 Rhapsody PB08 Ocean PB09 Asphalt

Quilt - Grade 3 Contents: 100% Polyester

QL10 Black - shown QL11 Charcoal Grey QL12 Violet QL13 Poppy QL14 Navy



QL15 Marine QL16 Wine QL17 Mint QL18 Forest

OL19 Silver

Shard - Grade 3 Contents: 62% Polyester, 38% Olefin



SH15 Java SH16 Tempest SH17 Arctic SH18 Carbon **SH11** Garnet - shown SH12 Bullion SH13 Lagoon SH14 Cypress


Sprinkle - Grade 3Contents: 68% Olefin, 32% Polyester



S101 Cabernet - shown S102 Plum \$103 Barley \$104 Copper \$106 Sapphire

S107 Jade S108 Stone S109 Cobalt S110 Black **S111** Graphite

Station - Grade 3 Contents: 61% Recycled Polyester, 39% Polypropylene



SN81 Green Olive SN82 Sterling Silver SN83 New Silver SN84 Wheat - shown SN85 Sand SN86 Sapphire SN87 Tomato

SN88 Copper SN89 Marine SN90 Night Time SN91 Charcoal SN92 Taupe SN93 Milk Chocolate

Styx - Grade 3 Contents: 50% Polyester, 50% Viscose Spun Yarn



ST10 Dark Navy - shown ST16 Barn ST11 Charcoal ST17 Pine ST12 Midnite ST13 Indigo ST14 Tide ST15 Burgundy ST18 Granite ST19 Glory ST20 Olive

Time - Grade 3 Contents: 54% Polyester, 46% Polypropylene



T601 Leaf - shown T602 Picante T603 Bamboo T604 Fudge T605 Aqua

T606 Sky T607 Atmosphere T608 Bordeaux T609 Steel T610 Midnight

Traditional Vinyl - Grade 3

Contents: 82% Plasticized Vinyl, 18% Polyester Backing



557 Oxblood - shown **564** Wedgewood

569 Black

Urban - Grade 3

Contents: 62% Recycled Polyester, 38% Polyester



UR10 Red Rose - shown UR11 Ocean Blue

UR12 Blue Bayou UR13 Green Grass UR14 Sandcastle

UR15 Beach Day UR16 Boardwalk

UR17 Earth

UR18 Brown Ridge UR19 White Sand UR20 Granite Rock

UR21 Gravel Road UR22 Black Coal

Crescent - Grade 4

Contents: 100% Nylon with Teflon



700 Cocoa - shown

701 Pear 702 Silver 703 Oatmeal

704 Lemon **705** Flame

706 Stem


709 Ruby 789 Raven

790 Cobalt Blue 792 Cinder Grey

799 Pine **800** Arctic

Allante Vinyl - Grade 4

Contents: 100% Polyurethane Coated Polyvinyl Face, 100% Polyester Backing




A01E Cadet - shown left A02E Light Neutral A03E Charcoal A04E Seaweed A05E Pine Mountain

A06E Seafoam A07E Celadon A08E Sunshine - shown right

A09E Sunshine - showi A09E Golden Tan A10E Dark Blue A11E Regimental Blue A12E Royal Blue A13E Galaxy

A14E Nu-Royal A15E Purple Grey A16E Red Maple A17E Burgundy A18E Wine A19E Nu-Red A20E Light Plum

A21E Elephant A22E Cinnamon A23E Beach Wood A24E Teak A25E Light Sand A26E Cream



A27E Medium Beige A28E Medium Prairie Tan A29E Light Sandlewood A30E Light Mocha A31E Light Parchment A32E Sea Oyster A33E Espresso A34E Prown

A34E Brown A35E Medium Neutral A36E Nu-Antelope A37E Lambskin

A38E Dark Pewter A39E Titanium

A40E Nu-Shale A41E Grey

A42E Bisque A43E Black A44E Ash

A45E Medium Grey A46E Pearl Grey A47E Oxford

A48E White

Cumulus - Grade 4

Contents: 60% Recycled Polyester, 40% Rayon with Teflon




CU80 Cinnamon - shown CU81 Sepia CU82 Ginger CU83 Steamboat

CU84 Coffee

CU85 Flora CU86 Raven CU87 Cyan CU88 Foliage CU89 Port

Imprint - Grade 4

Contents: 100% Post Consumer Recycled Polyester



IM70 Almond - shown IM71 Cork

IM72 Sand IM73 Currie


IM74 Candy Apple IM75 Ocean IM76 Navy IM77 Green Tea

IM78 Celery

IM79 Oregano IM80 Walnut IM81 Paprika IM82 Graphite IM83 Slate IM84 Licorice

Match - Grade 4

Contents: 100% Recycled Polyester



MT20 Desert - shown MT21 Sand

MT22 Moss MT23 Orange MT24 Sunset MT25 Blue MT26 Wave MT27 Green

MT28 Chocolate MT29 Burgundy MT30 Grey MT31 Quarry MT32 Black

MT33 Arctic

Oxygen - Grade 4

Contents: 60% Recycled Polyester, 40% Rayon with Teflon



OX01 Cabernet - shown OX02 Lime

OX03 Verde OX04 Navy OX05 Roval

OX06 Chestnut OX07 Wine OX08 Nutmeg OX09 Sable OX10 Nero

Quantum - Grade 4

Contents: 60% Recycled Polyester, 40% Rayon with Teflon



QU20 Cinder - shown

QU21 Copper QU22 Carmel

QU23 Cantaloupe QU24 Paprika

OU25 Blue Haven QU26 Forest

QU27 Raspberry QU28 Azure QU29 Marbles

Renewal - Grade 4 Contents: 70% Rayon, 30% Recycled Polyester



RN30 Pewter - shown RN31 Cork

RN32 Cherry Fields RN33 Volcanic Ash

RN34 Thunderstorm RN36 Blue Grass RN38 Leaf

RN39 Melon RN40 Blueberry

RN41 Blue Bayou RN44 Tomato RN45 Amethyst RN47 Ochre

Replay - Grade 4

Contents: 100% Post Consumer Recycled Polyester



RP20 Taupe - shown RP21 Caramel

RP22 Paprika RP23 Wine RP24 Ocean

RP25 Navy RP26 Pistachio RP27 Moss

RP28 Turquoise RP29 Teal

RP30 Autumn RP31 Dark Chocolate RP32 Slate

RP34 Coal

Silhouette - Grade 4

Contents: 100% Nylon



SL20 Asphalt - shown SL21 Acorn


SL22 Indigo SL23 Shiraz SL24 Verdant SL25 Bronze SL26 Camel

SL27 Jade SL28 Sienna SL30 Charcoal SL32 Claret

SL35 Hunter SL36 Sapphire

Softhide Vinyl - Grade 4

Contents: 100% Polyurethane Coated Polyvinyl Face, 100% Polyester Backing



SO30 Canary - shown SO31 Sahara

SO32 Spice SO33 Camel SO34 Saddle

SO36 Paprika SO37 Chipotle SO38 Casablanca

SO39 Orbit

SO40 Tangier SO41 Atlantic SO42 Vineyard

SO43 Antique SO44 Palm SO45 White Sand

SO46 Smoke SO47 Onyx

Terranova - Grade 4

Contents: 100% Polyester



TE50/BR50 Terracotta - shown TE51/BR51 Lichen

TE52/BR52 Bluebird TE53/BR53 Cinder TE54/BR54 Hot Pink

TE55/BR55 Lime Green TE56/BR56 Teal Blue TE57/BR57 Dark Chocolate

TE58/BR58 Aloe TE59/BR59 Red Wine TE60/BR59 Silver Medal TE61/BR60 Coast TE62/BR61 Grain TE63/BR62 Honey TE64/BR63 Red Pepper

Abstract - Grade 5 Contents: 100% Recycled Polyester



AB11 Lemon - shown AB12 Silver Mint AB13 Ripe Tomato AB14 Rhubarb AB15 Green Pea

AB16 Spinach AB17 Ice Water AB18 Blueberry AB19 Ochre AB20 Chocolate Cocktail - Grade 5 Contents: 100% Recycled Polyester




CO30 Strawberry Daiquiri CO31 Pina Colada - shown CO32 Electric Blue CO33 Grape Juice CO34 Blueberry Soda

CO35 Earl Grey CO36 Caesar CO37 Olive Green CO38 Green Tea CO39 Black Tie

Couture - Grade 5

Contents: 100% Post Consumer Recycled Polyester



CE70 Champagne **CE71** Mocha - shown CE72 Pecan CE73 Raspberry

CE74 Sapphire CE75 Neptune CE76 Lake CE77 Willow

CE78 Sassy CE79 Fudge CE80 Persimmon CE81 Carbon CE82 Sterling

Textiles Fabric

Identity - Grade 5 Contents: 100% Recycled Polyester



ID01 Blue - shown ID02 Plum ID03 Cypress ID04 Cobalt ID05 Poppy ID06 Lava ID08 Baltic

ID11 Wheat ID12 Spring ID13 Peridot ID14 Garnet ID16 Espresso ID17 Grey

Presidio - Grade 6

Contents: 100% Nylon



PR01 Saffron - shown PR02 Light Grey PR03 Charcoal PR04 Loden PR05 Persian

PR09 Cranberry PR10 Eggplant PR11 Cobalt Blue

PR07 Thistle

PR08 Campari

Textiles Panel Fabric

Coordinate - Grade 3

Contents: 100% Polyester



GN31 Sand - shown GN37 Olive GN32 Stone GN33 Mint GN38 Blue GN39 Cactus GN34 Sky GN35 Beige GN40 Cinder GN41 Sage GN42 Brick GN36 Grey

(co-ordinates with ACCENT panel fabric)

Fabric codes and grade are different when used on GPSII and eO+ panels. Please refer to the current GLOBAL Casegoods List Price Book for appropriate codes/grade.

Accent - Grade 4 Contents: 100% Polyester



GC31 Sand Dune - shown GC32 Limestone GC33 Silver Mint GC34 Skyway GC35 Warm Beige GC36 Mid-Grey

GC37 Green Olive GC38 Cloud Blue GC39 Desert Cactus GC40 Cinder Block GC41 Sage Brush GC42 Brickworks

(co-ordinates with COORDINATE panel fabric)

Fabric codes and grade are different when used on GPSII and eO+ panels. Please refer to the current GLOBAL Casegoods List Price Book for appropriate codes/grade.

Agate II - Grade 2 Contents: 100% Polypropylene

AG21 Bamboo - shown AG22 Linen AG24 Slate

AG25 Grey AG27 Mauve

Lola - Grade 3 Contents: 100% Polyester



LL11 Medium Taupe - shown **LL12** Caramel Cream LL13 Straw LL14 Blue Mist LL15 Zucchini

LL16 Natural LL17 Café au lait LL18 Mortar LL19 Black

Color coordinates with Brinx and Mariposa fabrics.

Brinx - Grade 4 Contents: 100% Polyester



BX01 Taupe - shown BX02 Caramel BX03 Green Apple

BX06 Bisque BX07 Hot Chocolate BX08 Golden

Color coordinates with Lola and Mariposa fabrics.

Mariposa - Grade 4 Contents: 100% Polyester



MA42 Blue Ocean MA43 Claypot MA44 Champagne MA46 Butterscotch MA47 Mixed Taupe MA48 Wheat

Color coordinates with Brinx and Lola fabrics.

Seating Trim Finishes - Wood

Please consult the GLOBAL List Price Book for finish availability on specific products.



Laminate Finishes - Desks, Workstations & Tables

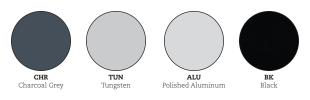
Please consult the GLOBAL List Price Book for finish availability on specific products.



Base Finishes - Metal & Plastic

Winter Cherry

Please consult the GLOBAL List Price Book for finish availability on specific products.



 ${\it Global\ gratefully\ acknowledges\ the\ following\ vendors\ for\ their\ participation\ with}$ the production of this product catalog.





Design









Spinneybeck







Wood Veneer Finishes - Desks, Workstations & Tables Please consult the GLOBAL List Price Book for finish availability on specific products.

VDC VNC Natural Cherry VRC VEW Dark Cherry Red Cherry Espresso Walnut VWL vwc VMS VMP Warm Cherry Honey Maple Natural Maple VHM VBO VBM vcw Caramel Bamboo Cocoa Walnut

VLW

Latte Walnut

VTW

Tuscan Walnut

VJO

Finishes Filing & Storage

Adaptabilities

AWC Avant Cherry AWH Avant Honey BLK Black **BRC** Brushed Cobalt CSJ Constellation Java **DES** Dark Espresso OTM Quartered Mahogany SOG Storm Grey TFW Tiger Fruitwood

TMA Tiger Mahogany TMP Tiger Maple TWL Tiger Walnut WCR Winter Cherry WHT White

Bridges

AWC Avant Cherry **AWH** Avant Honey **BLK** Black **BRC** Brushed Cobalt CSJ Constellation Java DES Dark Espress QTM Quartered Mahogany SOG Storm Grev TFW Tiger Fruitwood TMA Tiger Mahogany TMP Tiger Maple TWL Tiger Walnut WCR Winter Cherry

Boardroom/Alba **Meeting Tables**

DWT Designer White

AWC Avant Cherry **AWH** Avant Honey **BLK** Black BRC Brushed Cobalt CSJ Constellation Java DES Dark Espresso **GRY** Grey QTM Quartered Mahogany SOG Storm Grey TFW Tiger Fruitwood TMA Tiger Mahogany **TMP** Tiger Maple

Bungee Tables

TWL Tiger Walnut

WHT White

WCR Winter Cherry

AWC Avant Cherry **AWH** Avant Honey **BLK** Black **BRC** Brushed Cobalt CSJ Constellation Java DES Dark Espresso OTM Ouartered Mahogany SOG Storm Grey TFW Tiger Fruitwood TMA Tiger Mahogany TMP Tiger Maple TWL Tiger Walnut WCR Winter Cherry

WHT White Dufferin

Worksurface Top & Drawer/ Door Fronts, Body Finishes Wood Veneer

VRO Riscotti VBM Caramel Bamboo vcw Cocoa Walnut **VDC** Dark Cherry **VEW** Espresso Walnut VHM Hazlenut VMS Honey Maple **vjo** Java **VLW** Latte Walnut

VNC Natural Cherry VMP Natural Maple VRC Red Cherry

VTW Tuscan Walnut VWC Warm Cherry vwi. Walnut

Body Finishes - Laminate BLK Black

CGY Custom Grev **DVG** Dove Grey **HGT** Taupe PLT Platinum SOG Storm Grev STG String WHT White

Junction/ Connectables

GRY Grey
QTM Quartered Mahogany

SOG Storm Grey

TMP Tiger Maple

TWL Tiger Walnut

Correlation

AWC Avant Cherry

AWH Avant Honev

BRC Brushed Cobalt

DES Dark Espress

SOG Storm Grey

TMP Tiger Maple

WHT White

Divide

BLK Black

GRY Grey

TWL Tiger Walnut

WCR Winter Cherry

AWC Avant Cherry

AWH Avant Honey

BRC Brushed Cobalt

DES Dark Espresso

SOG Storm Grey

TMP Tiger Maple

WHT White

BLK Black

eO+

TWL Tiger Walnut

AWC Avant Cherry

AWH Avant Honey

BRC Brushed Cobalt

SOG Storm Grey

TMP Tiger Maple

WHT White

Genoa

BLK Black

GRY Grey

TWL Tiger Walnut

AWC Avant Cherry

AWH Avant Honev

DES Dark Espresso

CSJ Constellation Java

TFW Tiger Fruitwood

TMA Tiger Mahogany

WCR Winter Cherry

TMP Tiger Maple TWL Tiger Walnut

WHT White

OTM Ouartered Mahogany

TFW Tiger Fruitwood

TMA Tiger Mahogany

CSJ Constellation Java GRY Grey

QTM Quartered Mahogany

WCR Winter Cherry

TFW Tiger Fruitwood

TMA Tiger Mahogany

CSJ Constellation Java

QTM Quartered Mahogany

TFW Tiger Fruitwood

TMA Tiger Mahogany

CSJ Constellation Java

QTM Quartered Mahogany

WHT White

BLK Black

WCR Winter Cherry

TFW Tiger Fruitwood

TMA Tiger Mahogany

SOG Storm Grey **TFW** Tiger Fruitwood AWC Avant Cherry TMA Tiger Mahogany
TMP Tiger Maple AWH Avant Honev BLK Black TWL Tiger Walnut BRC Brushed Cobalt WCR Winter Cherry CSJ Constellation Java WHT White DES Dark Espresso

Princeton

Halton

BLK Black

GRY Grev

AWC Avant Cherry

AWH Avant Honey

BRC Brushed Cobalt

DES Dark Espresso

CSJ Constellation Java

QTM Quartered Mahogany

AWC Avant Cherry AWH Avant Honey DES Dark Espresso TMA Tiger Mahogany TMP Tiger Maple TWL Tiger Walnut WCR Winter Cherry WHT White

StreamLINE

AWC Avant Cherry AWH Avant Honey **BLK** Black **BRC** Brushed Cobalt CSI Constellation Java CSL Constellation Latte CSV Constellation Vanilla **DES** Dark Espresso **GRY** Grey **QTM** Quartered Mahogany SOG Storm Grey **TFW** Tiger Fruitwood

TMA Tiger Mahogany TMP Tiger Maple TWL Tiger Walnut WCR Winter Cherry WHT White

Zira

AWC Avant Cherry AWH Avant Honey BLK Black **BRC** Brushed Cobalt CSJ Constellation Java DES Dark Espresso QTM Quartered Mahogany SOG Storm Grey TFW Tiger Fruitwood TMA Tiger Mahogany TMP Tiger Maple TWL Tiger Walnut WCR Winter Cherry WHT White

Metal Standard



Metal Textured

Please consult the GLOBAL List Price Book for finish availability on specific products.



Metal Special Order

Please consult the GLOBAL List Price Book for finish availability on specific products.







- Our most popular models made to order
- Choose from nearly 400 textiles
- Every product ships in just 3 days!

An extensive product offering shipped within 3 days!



Alero 1960I.M-3 1961LM-3 1961-3 1961-4 1961-5 1961-6



Aspen 2851-3 2851I.M-3 2852-3 2852LM-3



Caprice 3365 3365C



Duet 6620 6621



File Buddy 1105

Global Accord



2670-2 2670LM-2 2670-4 2670LM-4 2671-2 2671I.M-2 2671-4 2671LM-4 2672-6 2672I.M-6 2676-2 2676LM-2 2676-4 2676LM-4 2677-2 2677LM-2 2677-4 2677LM-4 2678-6 2678I.M-6



Goal 2235-6 2236-6 2237-3 2237-5 2237-6 2239-6



Graham



Granada Deluxe 1170-3 1171-3 TS1170-3 TS1171-3



Graphic 2736MB 2737 2738MB 2739



Loover 2661-8 2661-3 2661-4 2662-8 2662-3 2662-4



Malaga 3140-1 3140-3 3141-1 3141-3



ObusForme Comfort TS1240-3 TS1241-3



Roma 1901 1906



Sidero 6900 6901



4690I.M-1 4691LM-1



Sonic 6508MB 6508 6509 6509MB 6513 6511 6513MB 6514 6514MB 6515



Supra 5330-4-5 5330L-4-5 5331-4-5 5331I.-4-5



Supra X 5333-3 5336-1 5336-3 5337-6 5338-6 5339-6



Synopsis 5080-3 5080LM-3 5081-3 5081I.M-3 5090-4 5091-4 5090I.M-4 5091LM-4



Takori 6680-0 6680-3



Trov



Truform 5450-1 5450-3 5450-4 5451-1 5451-3 5451-4 5457-6 5458-6 S5457-6 S5458-6 TS5450-3 TS5451-3



Tye 1922-6 1924-6 1950-1 1950-3 1950-4 1951-1 1951-3 1951-4



Weev 2220-3 2220-4 2220-8 2221-3 2221-4 2221-8



Zoma 6656 6657

Order these products in any of the following textiles!

Leatherite (File Buddy only)

GRADE 3

Drama Urban Jenny Pebbles Ouilt Shard Sprinkle Station

GRADE 4

Allante Vinyl Epic (Momentum) Imprint Match Replay Softhide Vinyl

GRADE 5

Ace (Momentum) Axis (Momentum) Canter (Momentum) Couture Expo (Momentum)

Fuse (Momentum) Hue (Momentum)

GRADE 6

Beeline (Momentum) Impact (Momentum) Solace (Momentum)

GRADE 7

Genuine Leather/Mock Leather (for Alero, Troy, Softcurve, Aspen, Accord, ynopsis only)

Vario (Momentum) Venue (Momentum)

GRADE 10

Genuine Leather

(for Alero, Troy, Softcurve, Aspen, Accord, Supra, Synopsis only)

GRADE 12

Contract Leather

(for Alero, Troy, Softcurve, Aspen, Accord, Supra,

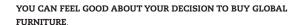
For additional textile reference, please visit www.globaltotaloffice.com and click on the Textiles & Finishes tab.

don't worry we've got you covered

OFFERING YOU A LIFETIME OF VALUE THAT'S ALWAYS IN STYLE



Global offers you a lifetime of product protection



We have you covered so you can enjoy your purchase without worrying about future quality issues.

WHAT'S COVERED UNDER THE GLOBAL LIFETIME WARRANTY?

Global's Lifetime Warranty covers seating, desks, tables, panels, metal storage and filing...everything you would need in a contract work environment covered for the life of the product.

NO WORRIES on plastic components, casters, glides, pneumatic cylinders, arm structures, arm caps, metal and wood frames as well as bases.

NO WORRIES on drawer slides, trays, locks, keys, metal legs and grommets.

NO WORRIES on panel frames, edges and work surfaces.

WHAT IF I NEED MORE INFORMATION?

Consult the current Global list price book or simply contact Global Customer Relations at 800-220-1900.



Everything
you would need
in a contract
work environment
covered for the life
of the product.



think global think green

desking • seating • reception • filing







LEVEL 2 CERTIFIED

Many programs in various categories

LEED PARTNERSHIP PROGRAM

Products can help you earn credits

GREENGUARD CERTIFIED

Children & Schools Certified

THE ENVIRONMENT We believe now more than ever, that it is our responsibility to protect the environment and our precious natural resources for future generations. The growing importance of energy and environmental concerns continues to challenge us in this ever changing marketplace.

As an industry leader, Global continues to take proactive steps towards reducing the negative impacts on the environment. We are building "healthier" offices; investing in Research & Development and new technologies; reducing waste and the consumption of energy; and improving the quality of the air we breathe, all which



can have a significant impact on our quality of life.

Global has the products and resources to help your projects achieve LEED certification.



New technology allows us to reduce glue usage by 50%. In addition, our polyurethane glue reduces emissions and requires less energy to apply.



Epoxy Powder coating

process is solvent free.

No harmful VOC's or lead.

Global's recycled fabrics offer affordable, environmentally responsible alternatives to commercial textiles. We recycle 35,000 lbs of fabric offcuts weekly.



powder paint process: 98% paint recovery and reuse

> more recycled fabric less to the landfill


talk to us about our leed partnership program

we've diverted

90% of our wood waste from landfill in four years

For further information on Global's environmental initiatives, please visit http://www.globaltotaloffice.com/enviro/

think global[™] think G20





INTRODUCING THE G20. SEE PAGE 60 FOR MORE INFORMATION.





Ergonomic Features



A TENSION ADJUSTMENT

Increase or decrease to match body weight. Allows you to rock comfortably, without heavy pushing, reducing muscle fatigue.



B CHAIR TILT LOCK

Lock the tilt movement in position(s) to accommodate your working posture. Allows you to lock your chair in a comfortable and supportive position. (can be either single position or infinite style).



C SEAT HEIGHT

Raise or lower to allow your feet to rest flat on the floor. Avoids pressure under your thighs, easing blood flow.



D BACK HEIGHT

Raise or lower to position lumbar support in your lumbar area. Reduces likelihood of back pain.



E SEAT DEPTH

Change the depth of the seat to accommodate the length of your thighs. Keeps your back in contact with the backrest while avoiding pressure behind your knees.



F FORWARD SEAT ANGLE

Allows chair to tilt forward changing the angle of your thighs in relation to the floor. Helps reduce disc pressure during forward leaning tasks.



G BACK ANGLE

Adjust to change the angle of your torso in relation to your thighs. Helps reduce disc pressure and relaxes your back muscles.



H ARM HEIGHT

Raise or lower to support your forearms. Reduces muscular effort in neck and shoulders, minimizing risk of pain.



I KNEE-TILT MOVEMENT

Chair tilts from a pivot point at the front of the seat, keeping your feet on floor as you rock. Maintains stability while enhancing blood flow.



L SYNCHRO-TILT MOVEMENT

Backrest reclines at a faster rate than the seat, increasing the angle between your torso and thighs. Enhances comfort and encourages dynamic body movement



M WATERFALL SEAT EDGE

Reduces pressure at the back of the knee, contributing to good blood flow.



N PROPERLY CONTOURED CUSHIONS

Support the body effectively, allowing you to sit longer without discomfort.



P VIBRATING BACK/SEAT

Soothing effect contributes to your relaxation during work breaks.



Q WIDTH ADJUSTABLE ARMS

Allows outward movement of armrests to match shoulder breadth. Ensures armrests properly support forearms, reducing muscular effort in neck and shoulders.



R ARM ROTATION

Rotate armcap to support your forearm in various positions. Reduces muscular effort in neck and shoulders, minimizing risk of pain.



S CENTER-TILT MOVEMENT

Chair tilts from a pivot point under the center of the seat allowing you to rock. When your feet are well supported, blood flow is enhanced.



T PUSH BUTTON

Push to activate control. Location within reach increases your adjustment. Promotes good posture as you move to various positions.

Maximize Your Ergonomic Seating


Every Global chair is built with features that are ergonomically designed to promote proper posture and provide maximum comfort. While fully supporting your body, these features also allow you to adjust your chair to fit YOU.

Always select a chair that is designed for the type of work you perform and make certair the chair is comfortable for the length of time spent using it. Ensure that the seat and back cushions are contoured to fit your body, which will help eliminate pressure points. An ergonomically designed chair should allow changing positions easily. As you work, reposition yourself throughout the day to reduce strain and stress on specific muscle groups. If you change job functions adjust your chair to fit the new tack

Proper ergonomic seating should help eliminate many of the work related injuries that result from poor posture and poorly designed seating.

Index

DESKS &	Laminate Boardroom34-35	Islands90	Truform 16, 78-79, 109
WORKSTATIONS	Laminate Occasional Tables38	Karizma50	Truform TS 78-79
	Lite Lift II Tables38	Kate49	Twilight91
Adaptabilities6-9	Glass Top Occasional Tables38	Loover 4, 11, 61, 109	Tye
Bridges17	Wind Tables39	Lux85	Weev 65
Divide 9, 12-13		M9 14, 54	Wind87
Dufferin 14-15		Malaga74-75, 109	Wind Linear87
eO+18	SEATING	Mallorca73	Zoma 11, 95
Genoa10-11		Marche 89	Zooey 6-7, 89
GPS II Panels 18	Alero 12-13, 67, 109	Mirage53	
Office Accessories19	Arno 46	ML86	
Princeton2-5, 41	Arno Deluxe46	ObusForme 70	REFERENCE
Streamline16	Arti68	Obus UltraForme71	
Zira 12-13	Arturo 48	ObusForme Executive71	3-Day Direct Program 108-109
	Aspen 12, 41, 69, 109	ObusForme Comfort 70, 109	Environment111
	Auburn 52	Orion84	Ergonomic Features Fold Out
FILING & STORAGE	Avenue 91	Prairie 85	Laminate Finishes106-107
	Azeo72	Priority 14, 51	Metal Finishes107
File Buddy 29, 109	Azeo GT72	Proietto15, 17, 54	Panel Fabrics105
G Series Pedestals 16-17, 28	Ballara86	Rest88	Seating Finishes106
Laterals 1200 21, 25	Beacon 52	Ride 23, 68	Seating Textiles100-105
Laterals 1900P24	Caprice31, 88, 99, 109	Roma 8, 15, 17, 33, 35-36, 62-63, 109	Warranty 110
Laterals 9100P23	Giti82-83	Savoir91	Wood Veneer Finishes106
Laterals 9300P 16, 22-23	Comet 97	Shadow 9, 50	
Storage Cabinets29	Concorde44	Sidero 96, 109	
Verticals 250026	Diplomat90	Sirena84	
Verticals 260027	Duet92-93, 109	Softcurve 12, 45, 109	
	Enterprise55	Sonic37, 94, 109	
	Flexar53	Sonic Beam 95	
TABLES	G20 60, 112	Stool Kits81	
	Global Accord 6, 16, 36, 42, 109	Supra 8, 10, 18, 58, 109	
Alba 31-33, 56, 99	Global Accord Mesh43	Supra X 59, 109	
Bungee37	Goal80-81, 109	Synopsis. 6, 10, 16, 32, 34, 56-57, 109	
Citi Tables39	Graham 81, 109	Takori 109	
Dawson Tables39	Granada 76	Tamiri47	
Folding Tables38	Granada Deluxe 77, 109	Triumph 51	
Junction36	Graphic 3-5, 64, 109	Troy 49, 109	



showrooms and distribution centers throughout the united states

SHOWROOMS

Atlanta

The Millennium Building 10 10th Street, Suite 150 Atlanta, GA 30309 T 404 879 0998 F 404.879.9995

One Harbor Street, Suite 104 Boston, MA 02210 T 617.406.5435 800.876.8980 F 617.406.5438

Harris Ridge Business Center 6135 Lakeview Road - Suite 350 Charlotte, NC 28269 T 704 494 4866 F 704.494.4889

Charlotte

Chicago The Merchandise Mart 10th Floor, Suite 1035 Chicago, IL 60654 F 312, 755, 0837

Cleveland Area

335 Treeworth Boulevard Broadview Heights, OH 44147 Г 440.546.0065 F 440.546.0092

Detroit Area

25925 Telegraph Road Suite 145 Southfield, MI 48034 F 248 357 7241

Ft. Lauderdale

Las Olas City Centre 401 Fast Las Olas Boulevard, Suite 230 Ft. Lauderdale, FL 33301 T 954 763 2684 F 954.763.6870

New York City 386 Park Avenue South, 7th floor New York, NY 10016 T 212.545.9900 888.315.1301 F 212.545.5826

Philadelphia Area

119 Greentree Road Marlton, NJ 08053 T 856.596.3390 800.220.1900 F 856.596.4472

Phoenix

4675 East Cotton Center Boulevard, Suite 165 Phoenix, AZ 85040 T 602.426.0666 F 602 426 1148

St. Louis

5 Document Drive St. Louis, MO 63114 F 314.432.4471

Washington, DC 1130 Connecticut Avenue

Washington, DC 20036 T 202.659.0230 F 202.659.0306

DISTRIBUTION CENTERS

Atlanta Area

2124 Evergreen Boulevard Duluth GA 30096 T 678.602.4130 800.220.7328 F 678 602 4136

19 Connector Road, Unit 1 Andover, MA 01810 T 978.470.8463 800.876.8980 F 978.470.8920

Baltimore Area
Troy Hill Corporate Center Elkridge, MD 21075 T 301.362.9400 800.863.7300 F 301.362.9444

Chicago Area

1879 Internationale Boulevard Glendale Heights, IL 60139 T 630.681.2818 800.866.6497 E 630 681 1631

Cleveland Area

8712 LeSaint Drive Fairfield, OH 45014 T 513.777.0009 800.552.3375 F 513.777.5863

Dallas Area 2025 West Beltline Road, #100 Carrollton, TX 75006 T 972 236 1366 800 929 2936 F 972.236.1372

Denver Area

16401 East 33rd Drive, Suite 50 Aurora, CO 80011 T 303.340.1617 800.275.6655 E 303 340 1657

Ft. Lauderdale Area

560 Sawgrass Corporate Parkway Sunrise, FL 33325 T 954.846.8888 800.331.0529 F 954.846.8110

Houston 7865 Northcourt Road, Building D, Suite 200 Houston, TX 77040 T 713.695.5777 800.935.6468 F 713.695.5778

Los Angeles Area

12320 Bloomfield Avenue, Unit A Santa Fe Springs, CA 90670 T 562.484.9686 800.640.0301 F 562 484 9685

Minneapolis Area

2000 Freeway Boulevard Brooklyn Center, MN 55430 T 763.560.8196 800.829.2153 F 763.560.2098

New Orleans Area 901 South Labarre Road, Suite 201 Metairie, LA 70001 T 504 834 6228 800 275 0663

Pittsburgh Area 380 Leetsdale Industrial Drive Leetsdale, PA 15056 T 724.385.1200 800.942.9999 F 724.385.1207

San Antonio Area

6950 Alamo Downs Parkway, Suite 100 San Antonio, TX 78238 T 210.684.8450 800.683.4000 F 210.684.3700

San Francisco Area

44091 Nobel Drive Fremont, CA 94538 T 510 897 4150 888 418 4800

Seattle Area

Oakesdale Commerce Center 820 Southwest 34th Street Building W7, Suite A Renton, WA 98057 T 425.291.9282 888.218.2600 F 425.291.9287

St. Louis Area

11617 West 81st Street Lenexa, KS 66214 T 913.310.9963 800.796.0770 F 913).310.9976

Tampa Area

10351 Windhorst Boad Tampa, FL 33619 T 813.621.6272 877.707.3966 F 813 621 7958



Global US Headquarters 17 West Stow Road, Marlton, New Jersey 08053 T 856.596.3390 800.220.1900 F 856.596.5684 globaltotaloffice.com

value is always in style.